

Cedarville University
DigitalCommons@Cedarville

Women's Basketball Programs

Women's Basketball

3-11-2009

### 2009 Women's Basketball Postseason Media Guide

Cedarville University

Follow this and additional works at: https://digitalcommons.cedarville.edu/womens\_basketball\_programs

Part of the Higher Education Commons, and the Sports Studies Commons


### **Recommended Citation**

Cedarville University, "2009 Women's Basketball Postseason Media Guide" (2009). *Women's Basketball Programs*. 487. https://digitalcommons.cedarville.edu/womens\_basketball\_programs/487

This Program is brought to you for free and open access by DigitalCommons@Cedarville, a service of the Centennial Library. It has been accepted for inclusion in Women's Basketball Programs by an authorized administrator of DigitalCommons@Cedarville. For more information, please contact digitalcommons@cedarville.edu.



# **Cedarville University Women's Basketball 2008-09**



The 2008-09 Lady Jackets

# 2009 Postseason Media Guide

# 18th Annual NAIA Division II National Championships Tyson Events Center Sioux City, Iowa March 11th-17th



-

.

.

.

0

REEEEE

000

00


00

.



1







# **Cedarville University Quick Facts**

Location	Cedarville, Ohio
Founded	
President	
Chancellor	Dr. Paul Dixon
Enrollment	
Nickname	Yellow Jackets
Colors	Blue and Yellow
National Affliations	NAIA DII, NCCAA DI
ConferenceAmer	rican Mideast Conference

# Yellow Jacket Women's Basketball

-

\*\*\*\*\*\*\*\*\*\*\*\*\*\*\*\*\*\*

Head Coach	Kirk Martin
Alma Mater	Cedarville College, 1976
Years at Cedarville	8th season
Career Record (to date)	
Assistant CoachLori Huc	kaby (Baptist Bible, 1987)
Assistant Coach	
Assistant Coach Lynsey	Fabian (Cedarville, 2004)
2008-09 Overall Record	
2008-09 AMC Record	12-3 (2nd of 16)

# **Table of Contents**

Quick Facts/Roster	2
Head Coach Bio	
Assistant Coach Bios	4
Schedule/Results	5
American Mideast Conference Results	6
Player Bios	7-12
Season Review	
Season Statistics	14-31
1,000 Point Club	32
500 Rebound Club	33
Individual Records	
Team Records	35
NAIA Honors	
Cailtyn Mauch Feature	37-38

# **Sports Information**

Sports Information Director	Mark Womack
Asst. Sports Information Director	
Photography	Scott Huck
Office Lines	
	(937) 766-7996
Fax	(937) 766-5556
Website www.yellowjack	ets.cedarville.edu

# **Cedarville University 2008-09 Official Roster**

Name	Pos	Ht	Yr	Hometown	High School
Kara Cayton	G	5-5	Fr.	South Webster, OH	South Webster
Bayley Nosal	G	5-4	Sr.	Chagrin Falls, OH	Kenston
Rachel Hurley	G	5-4	So.	Indiana, PA	Indiana Area Senior
Aubrey Siemon	F	6-1	So.	Springfield, OH	Northwestern
Jenna Smith	С	6-2	Fr.	Cedarville, OH	Cedarville
Alison Lemon	G	5-7	Jr.	South Charleston, OH	Southeastern
Lacie Condon	G	5-4	Jr.	Columbus, OH	Worthington Christian
Lydia Miller	G	5-8	So.	Berlin, OH	Hiland
Caitlyn Mauch	F	6-0	So.	Centerville, OH	Alter
Julie Utz	G	5-6	Jr.	Mars, PA	Mars Area
Alisha Lee	F	6-1	Sr.	Greenfield, OH	McClain
	Kara Cayton Bayley Nosal Rachel Hurley Aubrey Siemon Jenna Smith Alison Lemon Lacie Condon Lydia Miller Caitlyn Mauch Julie Utz	Kara CaytonGBayley NosalGRachel HurleyGAubrey SiemonFJenna SmithCAlison LemonGLacie CondonGLydia MillerGCaitlyn MauchFJulie UtzG	Kara CaytonG5-5Bayley NosalG5-4Rachel HurleyG5-4Aubrey SiemonF6-1Jenna SmithC6-2Alison LemonG5-7Lacie CondonG5-4Lydia MillerG5-8Caitlyn MauchF6-0Julie UtzG5-6	Kara CaytonG $5-5$ Fr.Bayley NosalG $5-4$ Sr.Rachel HurleyG $5-4$ So.Aubrey SiemonF $6-1$ So.Jenna SmithC $6-2$ Fr.Alison LemonG $5-7$ Jr.Lacie CondonG $5-4$ Jr.Lydia MillerG $5-8$ So.Caitlyn MauchF $6-0$ So.Julie UtzG $5-6$ Jr.	Kara CaytonG5-5Fr.South Webster, OHBayley NosalG5-4Sr.Chagrin Falls, OHRachel HurleyG5-4So.Indiana, PAAubrey SiemonF6-1So.Springfield, OHJenna SmithC6-2Fr.Cedarville, OHAlison LemonG5-7Jr.South Charleston, OHLacie CondonG5-4Jr.Columbus, OHLydia MillerG5-8So.Berlin, OHCaitlyn MauchF6-0So.Centerville, OHJulie UtzG5-6Jr.Mars, PA



# Kirk Martin Head Women's Basketball Coach

Phone: 937-766-4127 Email: martink@cedarville.edu

8th Season Record: 218-51 (.810) AMC Coach of the Year 2003, 04, 05, 06

Kirk Martin is in his eighth season as head women's basketball coach at Cedarville University and has built the Lady Jackets into one of the top NAIA programs in the country. His teams have averaged 28 wins per season during his tenure.

Martin was able to lead a young Lady Jacket squad to a strong finish and the NCCAA national title in 2008. Cedarville rallied in regulation to force overtime and defeat Hope International, 80-77 in the championship game. Martin was named the NCCAA National Coach of the Year.

Martin guided CU to five straight NAIA Division II national tournament appearances from 2003 through 2007 including back-to-back runner-up finishes in 2004 and 2005. The Jackets sport a 14-5 record at the event with a Final Four achievement in 2007, an Elite Eight effort in 2006 and a Sweet 16 showing in their initial appearance in 2003.

Martin's club owned the American Mideast Conference titles from 2003 through 2007 assembling an 86-4 record during that timespan. CU ran off three straight undefeated league campaigns in the AMC South Division from 2003 through 2006 which included a conference-record 72-game winning streak.

Cedarville was rated No. 5 in the final 2006-07 NAIA Division II national poll en route to a 27-7 record. They held down the No. 1 position in 2005-06 which was the second straight year that the Lady Jackets accomplished the feat. They rolled to a 29-4 record overall which included a 19-game winning streak.

The Lady Jackets nearly met their ultimate goal of a national title in 2004-05 while posting a 35-2 record. Other highlights that season included an NAIA No. 1 ranking for the final six weeks of the season, a 22-game winning streak, and a second straight 18-0 run through the AMC South Division.

Martin's 2003-04 ball club produced a memorable campaign while being ranked as high as No. 2 in NAIA Division II. Among the team's many achievements were setting a school record for the most wins in a season with a 35-3 record, rolling to a perfect 18-0 league mark, and assembling a school-record 23-game winning streak.

Cedarville had a 31-3 overall record in the 2002-03 season, posted a 21-game winning streak, claimed the AMC South Division with a 17-1 mark, and won the inaugural AMC championship game. The Jackets were ranked as high as No. 3 in the country and qualified for the NAIA Division II national tournament for the first time in school history where the team advanced to the Sweet 16. Martin took over the coaching reigns at his alma mater in 2001-02 and promptly guided Cedarville to a 23-10 record - at the time a school record for the most wins in a single season. The Jackets posted a 15-5 mark to finish 4th in the 19-team American Mideast Conference. They were the only league school to beat the top three teams in the standings and all three were ranked in the NAIA Division II Top 25. Cedarville qualified for the AMC Tournament and advanced to the semifinals.

Martin came to Cedarville after developing Southeastern High School into one of Ohio's elite Division IV girls' basketball programs. He brought with him an impressive list of credentials produced at a school where he was employed since graduating from Cedarville College in 1976.

Martin coached Southeastern, located just eight miles away in South Charleston, Ohio, to a 297-34 record for a .897 winning percentage during a coaching career that spanned 1986-97 and 1999-2001. He led the Trojans to the Ohio Division IV state championship in 1996, one state runner-up finish, and to 11 Kenton Trace Conference championships including ten straight. Southeastern assembled a 162-game KTC winning streak, won all 11 district title games they ever played in, and advanced to the Division IV Sweet 16 in 11 of the last 12 years.

Martin never had a losing season at Southeastern and earned numerous honors for his team's accomplishments. He was tabbed state Coach of the Year in 1989, was twice named Southwest District Coach of the Year, was a four-time District 9 Coach of the Year, and was a six-time Clark County Coach of the Year. He was inducted into the Cedarville University Athletic Hall of Fame in 1998 for his coaching accomplishments.

Martin serves as an assistant professor in the Department of Exercise and Sport Science at Cedarville. He earned his master's degree in Educational Administration from the University of Dayton in 1982.

Kirk and his wife, Vicki, reside in Springfield. The Martins have three children: older daughter, Amy Fourman, who is a 2002 graduate of the University and a former Lady Jacket volleyball and basketball player, resides in Fairborn, Ohio with her husband, Aaron, along with their daughter; younger daughter, Kelly Mangin, resides in Beavercreek, Ohio with her husband, Bryan; and son, Brent, is a senior at the University and a member of the Yellow Jacket tennis team.





9

0

0.0

0

0

00

0

.

.

00

.

.

8

0

8

Lori Huckaby Assistant Coach

Phone: 937-766-4483 Email: lhuckaby@cedarville.edu

Lori Huckaby is in her fourth year as an assistant coach on Kirk Martin's staff. She to Cedarville University from Hudsonville, Mich. where she was an assistant basketball coach to her brother, Scott, at Freedom Baptist High School for two seasons.

Huckaby has 13 years of teaching and coaching experience at the high school level. As a head varsity coach, she compiled career records of 109-73 in basketball, 110-35 in volleyball over six years, 49-21 in four years of softball, and 41-8-3 in four years of field hockey.

Huckaby was at Timberlake Christian School in Lynchburg, Va. from 1995-98 where she was the head girls coach in basketball, volleyball, and softball. She spent 1992 through 1995 at Greenbrier Christian Academy in Chesapeake, Va. serving as head girls volleyball coach and she was an assistant in basketball and softball. She began her coaching career as the varsity girls basketball and field hockey coach at Baptist High School in Haddon Heights, N.J. from 1988-92 where she captured Tri-State Christian championships in both sports.

Huckaby was an NCCAA Division II All-American point guard during her playing career at Baptist Bible College in Clarks Summit, Pa. where she graduated as the Defenders' third all-time leading scorer with 1,554 points. She holds the school record for most assists in one game (17), most assists in a season (219), and the highest assist per game average (9.5). Three times she was selected to the All-North Atlantic Christian Conference First Team and was a two-time MVP. She led her team to three NCCAA National Tournaments where she was also named to the National All-Tournament Team.

Huckaby is a 1987 graduate of BBC where she earned a degree in Bible/Secondary Education Physical Education. She later earned a Master of Education/Sports Management degree in 2001 from Lynchburg College in Virginia. Lori is single and lives in Cedarville with her two dogs.



Dan Schetter Assistant Coach

Phone: 937-766-4127 Email: schetter@cedarville.edu

Dan Schetter is in his eighth season as a member of the Lady Jacket basketball coaching staff. He is primarily responsible for working with the post players and organizing the team's strength and conditioning program.

Schetter retired July 1, 2007 as a Chief Master Sergeant from the Ohio Air National Guard serving nearly 40 years in the military. He is presently employed as a part-time supervisor in the University Fitness Center.

Schetter is a 1967 graduate of Northeastern High School in Clark County, a 1974 graduate of the USAF Non-Commissioned Officer Academy in Knoxville, Tenn., and a 1979 graduate of the USAF Senior Non-Commissioned Academy in Montgomery, Ala.

A native of Springfield, Ohio, Dan and his wife, Sheila, reside in Clark County. They have two married children. A son, Kyle, lives in Clark County with his wife, Jennifer, and their two sons. Their daughter, Christina Albright, lives in St. Paris, Ohio with her husband, Brandon, and her four children.  $_4$ 



2008-09 Women's Basketball Schedule and Results

Date	Opponent	H/A	A Score	W/L
11/14/2008	Point Park University	Н	85-71	W
11/15/2008	Malone University	Н	75-40	W
11/18/2008	Taylor University	Н	63-56	W
11/25/2008	Shawnee State Univ	Α	57-68	L
12/2/2008	Central State	Α	64-82	L
12/4/2008	Urbana	Α	75-55	W
12/6/2008	Wilberforce University	Η	90-54	W
12/13/2008	Urbana	Η	76-64	W
12/16/2008	Madonna University	Α	84-54	W
12/19/2008	Univ of Saint Francis IL	Ν	77-70	W
12/20/2008	Brewton-Parker College	Ν	57-67	L
12/30/2008	Univ of Saint Francis IN	Н	70-47	W
1/3/2009	Univ of Rio Grande *	Η	73-61	W
1/6/2009	Ohio Dominican Univ *	Η	57-62	L
1/10/2009	Walsh University *	Η	70-74	L
1/13/2009	Mt Vernon Nazarene *	Α	77-62	W
1/17/2009	Malone University *	A	84-68	W
1/20/2009	Univ of Northwestern Ohio *	A	81-63	W
1/24/2009	Daemen College *	Н	86-71	W
1/29/2009	Mt Vernon Nazarene	Н	66-73	L
1/31/2009	Shawnee State Univ *	Н	84-88	L
2/3/2009	Wilberforce University *	A	91-56	W
2/7/2009	Notre Dame College *	A	90-63	W
2/13/2009	Carlow University *	Н	94-39	W
2/14/2009	Point Park University *	Н	68-60	W
2/17/2009	Ursuline College *	A	78-56	W
2/20/2009	Houghton College *	A	62-55	W
2/21/2009	Roberts Wesleyan College *	A	80-54	W
2/28/2009	Shawnee State Univ	A	47-59	L
	Mideast Conference Game			

5



### 2008-09 AMC Women's Basketball Standings Final Regular Season Standings

.......

.

000000

000

00

0000

0

D

0

b

b

гша	ii Regulal Season Stan	ungs							
	School	AMC	Pct.	Overa	ll Pct	Streak	Home	Away	Neutral
1.	Shawnee State	15-0	1.000	30-0	1.000	W30	14-0	10-0	6-0
2.	Cedarville	12-3	.800	21-8	.724	L1	10-4	10-3	1-1
3.	Daemen	11-4	.733	22-8	.733	L1	9-1	11-6	2-1
	Ohio Dominican	11-4	.733	18-11	.621	W5	9-3	8-7	1-1
	Walsh	11-4	.733	19-12	.613	L3	8-4	11-6	0-2
6.	Northwestern Ohio	10-5	.667	17-13	.567	L1	13-4	3-5	1-4
7.	Mt. Vernon Nazarene	9-6	.600	24-7	.774	W8	11-3	9-4	4-0
	Rio Grande	9-6	.600	19-12	.613	L1	7-6	8-5	4-1
9.	Notre Dame	7-8	.467	17-13	.567	L3	7-3	4-7	6-3
	Ursuline	7-8	.467	14-14	.500	L4	10-8	3-6	1-0
11.	Point Park	4-11	.267	11-14	.440	L2	7-4	2-8	2-2
	Roberts Wesleyan	4-11	.267	8-15	.348	L1	4-6	2-8	2-1
	Wilberforce	4-11	.267	9-21	.300	L1	5-10	4-11	0-0
14.	Houghton	3-12	.200	9-17	.346	L5	3-7	4-10	2-0
	Malone	3-12	.200	6-21	.222	L6	4-6	0-13	2-2





# 2008-09 Roster/Bios



#3 Kara Cayton

Position: Guard Height: 5-5 Class: Freshman Hometown: South Webster, OH High School: South Webster

Season and	Career	Highs
2000	00	

	2008-09	Caree
Pts	13 vs. Daemen (1/24/09)	Same
Rebs	4 vs. Carlow (2/13/09)	Same
Asts	5 vs. Carlow (2/13/09)	Same
Blks	1 vs. Urbana	Same
Stls	5 vs. Houghton (2/20/09)	Same

Kara Cayton joins the Lady Jackets following a three-sport high school career.....earned three letters in basketball at Minford High School.....one-year letter winner at South Webster High School during senior season....averaged 17.2 points, 4 steals and 4.5 assists per game.....team advanced to the regional semifinals of the state tournament.....helped South Webster capture Southern Ohio Conference DII title, sectional and district championships.....earned SOC First Team and All-District recognition every year of HS career.....All-Ohio Second Team honors as a senior.....two-time all-state honorable mention and one-time special mention.....two-year letter winner in track & field at Minford HS and one-year letter winner at South Webster HS.....three-year performer in soccer at Minford HS.....National Honor Society student.

Personal - Undeclared major at Cedarville University.....born 7/27/89 in Portsmouth, OH.....daughter of Steve and Lisa Cayton....older brother, Kyle, was a freshman member of the CU track & field team and a two-year performer for the Yellow Jacket JV basketball squad.



#5 Bayley Nosal Position: Guard Height: 5-4 Class: Senior Hometown: Chagrin Falls, OH High School: Kenston

# Season and Career Highs 2008-09 Pts 16 vs. Ursuline (2/17/09) Rebs 8 vs. Shawnee State (11/25/08) Asts 4, 3 times Blks 1 vs. Shawnee State (11/25/08)

7 vs. Urbana (12/4/08)

Career 18 vs. Oakland City (3/14/08) Same 5 vs. Wilberforce (2/16/08) Same Same ................................

Bayley Nosal returns for her final season with the Lady Jacket basketball program....serving as one of three captains on the squad.....appeared in all 31 games with one start last winter....poured in a career-high 18 points against Oakland City in the semifinals of the National Christian College Athletic Association (NCCAA) national tournament.....connected for 14 points to help CU defeat Hope International in the championship tilt....averaged 5.5 points per contest.....third on the team with 23 steals.....posted a fourth-best 39 assists.....named to the NCCAA All-Tournament Team.

Stls

2006-07 - One of seven players to appear in all 34 games.....scored 105 points with 56 rebounds..... averaged almost 13 minutes of action per contest.....hit 21 three-point field goals.....posted a season-high eight points against Indiana-South Bend, Georgetown and Warner Southern.....grabbed a career-high five rebounds versus Urbana and against Taylor in the NAIA Division II National Tournament.

2005-06 - Appeared in all 33 contests.....averaged 2.7 points and 1.0 rebound per contest.....scored a season-high nine points against Rio Grande..... brought down a season-best four rebounds versus Shawnee State..... posted eight points against Trinity Christian in the third game of the season and scored eight versus Maine-Fort Kent in the opening round of the NAIA Division II National Tournament.....was fourth on the squad with 18 three-point field goals....averaged 10.5 minutes of action per game.

High School - Produced a successful three-sport career at Kenston High School.....four-year letter winner in basketball.....earned All-Ohio Division II Third Team honors her senior year.....three-time All-District and All-Western Reserve Conference First Team selection..... named All-WRC Most Valuable Player in 2004-05.....four-time team MVP.....scored 1,031 points during four-year career....led team to WRC championship during junior season.....holds school record for most career three-point field goals made.....participated in the North-South All-Star game her senior season.....four-year letter winner in soccer.....four-time All-WRC selection.....named team Co-MVP during senior campaign.....earned All-Greater Cleveland All-Star recognition in 2004.....four-year letter winner in track & field.....three-time All-WRC selection in the pole vault.....holds school record with a 9-foot 6-inch effort in the pole vault.....voted the Wendy's Heisman Trophy winner and Best Female Athlete for Kenston High School as a senior year....All-Academic Team honoree.....National Honor Society student.

Personal - Carries a sport management major at Cedarville University.....born 8/25/86 in Chagrin Falls, OH.....daughter of Bob and Joan Nosal.....older brother, Nathan, played football at Grove City College in Pennsylvania.....has two older sisters and one younger sister.





-

-

-

-

0

00

0

1

.

#10 B - the LTheol	Season and Career Highs				
#10 Rachel Hurley		2008-09	Career		
Position: Guard	Pts	22 vs. Notre Dame (2/7/09)	Same		
Height: 5-4	Rebs	7 vs. St. Francis (IN) (12/30/08)	Same		
Class: Sophomore	Asts	7 vs. Houghton (2/20/09	Same		
Hometown: Indiana, PA	Blks	2 vs. Wilberforce (2/3/09)	Same		
High School: Indiana Area Senior	Stls	4 vs. Wilberforce (2/3/09)	Same		

Rachel Hurley is back with the Lady Jackets for her second season in the program....appeared in all 31 games with 26 starts as a rookie last winter.....scored a season-high 16 points in her collegiate debut against Daemen....recorded 15 point games on three other occasions.....dished out a season-high six assists versus Urbana.....tied for third in team scoring honors with 8.5 points per game.....second on the team with 34 steals.....led the way with 58 three-point field goals on .384 shooting.....registered a third-best 56 assists.

High School - Produced a two-sport career at Indiana Area Senior High School....,four-year letter winner in basketball..... team earned consecutive section championships in 2004-05 and 2005-06.....three-time WPIAL AAA All-Section pick and Team MVP choice.....three-time member of the Indiana All-Gazette Team..... 2007 Player of the Year....USA Junior National Team participant in summer of '06.....scored over 1,000 career points.....four-year letter winner in soccer....named Rookie of the Year during freshman season.....three-time WPIAL All-Section Team selection.....National Honor Society student.

Personal - Carries a biology major at Cedarville University.....born 7/2/88 in Beverly, MA.....daughter of Rev. Rick and Beth Hurley.....older sister, Rebecca, played soccer at Grove City College....another older sister, Emily, is a freshman member of the soccer squad at Grove City.....also has two younger sisters.



#12 Aubrey Siemon

Position: Forward Height: 6-1 Class: Sophomore Hometown: Springfield, OH High School: Northwestern

# Season and Career Highs 2008-09 Pts 21 vs. Urbana (12/13/08) Rebs 17 vs. Point Park (2/14/09) Asts 2, 3 times

2, 3 times 4 vs. Walsh (1/10/08) 4 vs. Urbana (12/4/08) Career Same 17, 2 times Same Same Same

Aubrey Siemon is back for her second season with the Lady Jackets.....appeared in 29 of 31 contests with 26 starts last year....scored a season-high 21 points against Walsh.....garnered a season-high 17 boards in the title game of the National Christian College Athletic Association (NCCAA) versus Hope International.....team's leading rebounder at 7.8 boards per contest.....second in scoring average at 10 ppg.....connected at a .459 clip from the field.....registered a .719 mark from the charity stripe.....named to the NCCAA All-Tournament Team.....selected to the AMC South Division Freshmen Team....earned All-AMC South Division honorable mention.

Blks

Stls

High School - Registered a successful two-sport career at Northwestern High School.....four-year letter winner in basketball.....played in the District Nine Senior All-Star Game.....three-time District Nine All-Star.....holds single-game, season and career school records in points, rebounds and blocked shots.....four-year volleyball letter winner.....participated in the District Nine Senior All-Star Game.....National Honor Society student.....class Valedictorian.

Personal - Carries an AYA life science/biology major at Cedarville University.....born 10/9/88 in Springfield, OH....daughter of Mark and Laura Siemon....older brother, Tyler, played basketball at Wittenberg University.....also has a younger brother.





#13 Jenna Smith

Position: Center Height: 6-2 Class: Freshman Hometown: Cedarville, OH High School: Cedarville

### Season and Career Highs 2008-09 Pts 20 vs St Francis (III.) (12/1

Pts	20 vs. St. Francis (IL) (12/19/08)
Rebs	10, 3 times
Asts	3 vs. Shawnee State (11/25/08)
Blks	4 vs. Ohio Dominican (1/6/08)
Stls	2 vs. MVNU (1/29/09)

Career Same Same Same Same Same

Jenna Smith joins the Lady Jackets for her first season of competition after sitting out the 2007-08 campaign as a redshirt.....adds immediate rebounding depth to the squad.....four-year letter winner in basketball at Cedarville High School.....three-time member of the District 9 All-Star Team.....two-time all-conference selection.....second all-time leading scorer at CHS with 1,230 points.....also earned one letter in track & field.....National Honor Society student.

Personal - Carries a nursing major at Cedarville University.....born 8/20/89 in Bedford, VA.....daughter of Brad and Rhonda Smith.....has two younger brothers.

Season and Career Highs				
	2008-09	Career		
Pts	27 vs. Point Park (11/14/08)	29 vs. Walsh (1/19/08)		
Rebs	10, 2 times	11, 2 times		
Asts	9 vs. St. Francis (IL) (12/19/08)	Same		
Blks	2 vs. Brewton-Parker (12/20/08)	Same		
Stls	7 vs. St. Francis (IN) (12/30/08)	Same		
	Pts Rebs Asts Blks	2008-09           Pts         27 vs. Point Park (11/14/08)           Rebs         10, 2 times           Asts         9 vs. St. Francis (IL) (12/19/08)           Blks         2 vs. Brewton-Parker (12/20/08)		

Alison Lemon is back for her third season with the CU women's basketball program.....will serve as one of three captains in 2008-09.....started all 31 games last winter.....tossed in a career-high 29 points against Walsh.....posted 20-point games on nine other occasions.....led the squad in scoring (16.2 ppg), assists (113), steals (67), field goals (169) and free throws (118).....earned NCCAA All-America First Team honors.....voted the NCCAA National Tournament MVP while being named to the NCCAA All-Tournament Team....NCCAA All-Midwest Region selection.....member of the All-AMC South Division First Team.

2006-07 - Appeared in all 34 games including nine starts.....team's fifth-leading scorer with 6.9 points per game.....dished out a third-best 62 assists along with 44 steals.....averaged 3.1 rebounds per contest.....scored a season-high 15 points in an AMC South win at Urbana.....grabbed a season-high nine caroms versus Virginia-Wise.....twice dished out five assists - against Taylor and Warner Southern....recorded six steals versus Indiana-South Bend.....hit for double figures in eight games..... named to the All-American Mideast Conference South Division Freshmen Team.

High School - Put together four highly-successful years at Southeastern High School.....earned four letters in basketball.....team captured the 2005-06 district championship.....named to the All-Ohio Division IV First Team as a senior..... earned All-County, All-Conference, and All-District honors.....played in the Ohio Southwest District 9 All-Star Game and the Ohio High School Athletic Association North-South All-Star Game.....set school record for most points in a game (42) and holds career scoring (1,712) and three-point field goals made (112) stan-dards at Southeastern.....named 2005-06 Clark County Miss Basketball, Southwest Ohio District 9 Player of the Year, and District 9 Division III-IV Player of the Year....averaged 24.7 points, 8.9 rebounds and 5 assists per contest during final season at Southeastern.....averaged 23.6 points as a junior and was named to the All-Ohio Division IV Second Team....four-year letter winner in soccer.....played in the Miami Valley Scholastic Soccer Coaches Association All-Star Game in 2005.....earned all-league, all-county and all-district accolades.....also earned three letters in track.....named all-league and all-county.....state qualifier.....played one season of softball in high school.....Ohio Heritage Conference Scholar-Athlete.....senior class salutatorian.....National Honor Society student.

Personal - Exercise science major as a Dean's List student at Cedarville University.....born 2/18/88 in Springfield, OH.....daughter of Jack and Valerie Lemon.....oldest brother, Brad, played baseball one season at Wittenberg University and two years at Urbana University.....also has another older brother.





-

-

-

-

-

-

.

0

.

۲

8

.

۲

#20 Lacie Condon Position: Guard

Height: 5-4 Class: Junior Hometown: Columbus, OH High School: Worthington Christian

# Season and Career Highs 2008-09 Pts 7 vs. Malone (11/15/08) Rebs 2, 4 times Asts 3 vs. Notre Dame (2/7/09) Blks 0 Stls 3 vs. St. Francis (IN) (12/30/08)

Career 11 vs. Urbana (2/14/08) 4 vs. Wilberforce (2/16/08) Same 1 vs. Bryan (11/17/07) Same

Lacie Condon returns for her third season with the Lady Jacket basketball program....appeared in 25 of 31 games last year....scored a career-high 11 points against Urbana....grabbed a career-high 4 rebounds versus Wilberforce.... averaged 1.8 points and 1.1 rebounds per game off the bench.....joins the team this year after competing with the CU women's soccer team.....earned All-AMC Third Team honors as a defender.....stalwart of the defensive unit that posted seven shutouts in 2008.....part of a squad that posted 10 wins in a season for the first time in four years.

2006-07 - Appeared in 15 games.....scored 15 points and grabbed eight rebounds.....averaged just under 4 minutes per game..... registered season-highs of five points and two rebounds in an AMC South win at Urbana.

High School - Produced a successful three-sport career at Worthington Christian High School.....three-year letter winner in basketball.....named to the All-District First Team and All-Ohio Third Team as a senior..... finished her career with 418 assists which is second only to former Lady Jacket Karah Walton.....ranks fifth all-time at WCHS in steals.....team garnered conference, district and regional championships both freshman and sophomore seasons.....averaged 15 points, 6.6 assists, 3.5 steals and 6.5 rebounds per game during senior campaign....earned All-District Third Team honors for junior season.....All-Conference First Team performer in sophomore season.....four-year letter winner in soccer and three-year letter winner in softball.....honored by the Ohio Scholastic Soccer Coaches Association for Academic Excellence.....National Honor Society student.

Personal - Carries a multi-age physical education major at Cedarville University.....born 10/16/87 in Columbus, OH.....daughter of Bob and Annette Condon.....has three younger brothers and a younger sister.



#21 Lydia Miller

Position: Guard Height: 5-8 Class: Sophomore Hometown: Berlin, OH High School: Hiland

# Season and Career Highs 2008-09 Pts 18 vs. Rio Grande (1/3/09) Rebs 8 vs. Shawnee State (1/31/09)<sup>\*\*</sup> Asts 6 vs. Walsh (1/10/09) Blks 1 vs. Notre Dame (2/7/09) Stls 3 vs. Houghton (2/20/09)

Career Same Same 1, 2 times 3, 2 times

Lydia Miller returns to the Lady Jackets for her second season of collegiate action.... appeared in all 31 games with 29 starts last winter.....scored a season-high 17 points against Walsh.....posted double figures in 13 other contests.....grabbed a season-high seven rebounds versus Nyack.....handed out a season-high five assists against Wilberforce.....tied for third in team scoring honors with 8.5 ppg.....second on the squad with 57 assists.

High School - Recorded a two-sport career at perennial power Hiland High School.....starter on back-to-back Ohio Division IV state championship teams.....played on a Final Four squad as a freshman.....participated in the Ohio North-South All-Star Game as a senior..... also played in the District 5 East-West Game..... set a school record for most games played in a career.....averaged 11.8 points and 5.7 rebounds per game as a senior.....voted team's Best Defensive Player....named Female Hawk of the Year in 2007.....four-year letter winner in track.....named Miss Track.....earned Leadership Award in track.....Student Council President.....National Honor Society student.

Personal - Carries a nursing major at Cedarville University.....born 12/13/88 in Millersburg, OH.....daughter of Ivan and Rebecca Miller.....has an older sister, an older brother and two younger brothers.





#33 Caitlyn Mauch

Position: Forward Height: 6-0 Class: Sophomore Hometown: Centerville, OH High School: Alter

# Season and Career Highs 2008-09 Pts 15 vs. Notre Dame (2/7/09)

 Pts
 15 vs. Notre Dame (2/7/09)

 Rebs
 12 vs. Wilberforce (12/6/08)

 Asts
 4 vs. Point Park (11/14/08)

 Blks
 2, 2 times

 Stls
 2, 3 times

Career Same Same Same Same Same

R,

Caitlyn Mauch joins the Lady Jackets as a transfer from Thomas More College (KY).....brings immediate scoring and rebounding talent to the 2008-09 team.....appeared in all 30 games as a freshman for Thomas More last season....registered 4.2 points and 2.6 rebounds per contest.....averaged over 13 minutes of action per game.....added 15 blocked shots and 27 assists.....Saints finished the campaign with a 29-1 record.

High School - Four-year letter winner in basketball at Alter High School....two-time All-GGCL selection.....participated in the District 15 All-Star Game as a senior.....member of four-consecutive district championship squads.....team earned regional runner-up during freshman season.

Personal - Carries a social work major at Cedarville University.....born 11/6/87 in Kettering, OH.....daughter of Larry and Lisa Mauch.....has one older brother and a younger sister.



#34 Julie Utz

Position: Guard Height: 5-6 Class: Junior Hometown: Mars, PA High School: Mars Area

# Season and Career Highs 2008-09 Pts 3 vs. Wilberforce (12/6/08) Rebs 1 vs. Wilberforce (2/3/09) Asts 1 vs. Wilberforce (12/6/08)

Asts 1 vs. Wilberforce (12/6/08) Blks 0 Stls 1 vs. Wilberforce (2/3/09) Career Same Same Same Same Same

Julie Utz joins the Lady Jackets for her first full season of competition after being added to the roster in each of the previous seasons following her JV responsibilities.....enjoyed a three-sport career at Mars Area High School.....four-year letter winner in basketball..... team captured two section titles and playoff berths in four-consecutive seasons.....WPIAL AAA Championship runner-up in 2004-05.....named to the All-County Second Team as a senior.....selected for the Cager Classic and Western PA Roundball Classic All-Star Games.....finished high school career with 415 assists.....selected the 2006 Most Valuable Woman Athlete at Mars High School.....four-year letter winner in track & field.....member of the 2006 state qualifying 1600 meter relay team.....two-year letter winner in soccer.....earned team's Best Defensive Player honor.....National Honor Society student.

Personal - Carries a middle childhood education major as a Dean's List student at Cedarville University.....born 7/22/87 in Gibsonia, PA.....daughter of Bob and Connie Utz.....has three older brothers.....middle brother, Corey, played basketball at Westminster College.





-

.

.

.

.

.

.

.

.

0

00

.

### #52 Alisha Lee

Position: Forward Height: 6-1 Class: Senior Hometown: Greenfield, OH High School: McClain

### Season and Career Highs 2008-09

5 vs. Notre Dame (2/7/09) 10 vs. Carlow (2/13/09) 3, 2 times 2 vs. Carlow (2/13/09) 2, 5 times

### Career 11 vs. Daemen (11/9/07) 14 vs. Ursuline (1/5/08) Same 2, 2 times 2, 6 times

Alisha Lee returns for her third full campaign with the Lady Jackets.... transferred from Miami University (Ohio).....will serve as one of three captains this season....appeared in all 31 games with one start.....scored a career-high 11 points in the season-opening win over Daemen.....hauled in a career-high 14 rebounds against Ursuline.....averaged 4.2 points and 4.3 boards per game.....fifth-leading rebounder on the team.....earned NAIA, NCCAA and AMC Scholar-Athlete recognition.

Pts

Rebs

Asts

Blks

Stls

2006-07 - Appeared in 27 contests with six starts.....scored 30 points and captured 35 rebounds during the campaign.....posted a career-high seven points in an early-season win over Spring Arbor.....twice recorded five rebounds in a game - versus Spring Arbor and Virginia-Wise......NAIA, NCCAA and AMC Scholar-Athlete.

2005-06 - Added to the Lady Jacket roster in January.....appeared in nine of the last ten games.....scored six points and grabbed five rebounds against Maine-Fort Kent in the opening round of the NAIA Division II National Tournament.

High School - Produced a successful four-year basketball career at Greenfield McClain High School.....four-year letter winner.....averaged 16 points and 8 rebounds per game during final campaign.....earned District 14 First Team honors and was named to the South Central Ohio League First Team her senior season.....voted to the District 14 Second Team as a junior.....high school team captured district title in 2000-01, regional runner up in 2001-02 and sectional champions in 2002-03.....National Honor Society student.

Personal - Dean's List student as a psychology major at Cedarville University.....born 2/23/86 in Chillicothe, OH.....daughter of Bill and Jill Lee.....older brother, Brandon, is a 2004 graduate of Cedarville and was a three-year performer for the Yellow Jacket basketball team.






# 2008-09 Season in Review

## **Cedarville in National Poll**

October 27th (Pre-Season)	(RV) #26
December 1st	#17
December 8th	#18
January 5th	#13
January 12th	(RV) #26
January 19th	#25
January 26th	
February 2nd	
February 9th	#18
February 16th	#20
February 23rd	#17
March 4th	#17





Alison Lemon

### 2008-09 Women's Basketball Cedarville Combined Team Statistics (thru Feb. 28) All games

RECORD :	OVERALL	HOME	AWAY	NEUTRAL
ALL GAMES	21-8	10-4	10-3	1-1
CONFERENCE	12-3	4-3	8-0	0-0
NON-CONFERENCE	9-5	6-1	2-3	1-1

					Tota	ť ,	3-Poir	nt	F-Thr	w		Rebo	unds	÷								
##	Player	gp-gs	min	avg	fg-fga	pct	3fg-fga	pct	ft-fta	pct	off	def	tot	avg	pf	dq	а	to	blk	stl	pts	avg
15	Lemon, Alison	29-29	837	28.9	157-354	.444	68-136	.500	67-99	.677	56	101	157	5,4	74	4	134	112	13	71	449	15.5
12	Siemon, Aubrey	29-29	808	27.9	120-221	.543	0-0	.000	94-116	.810	96	187	283	9.8	63	1	20	62	43	28	334	11.5
10	Hurley, Rachel	29-29	757	26.1	100-254	.394	48-143	.336	13-16	.813	12	52	64	2.2	44	0	67	54	3	33	261	9.0
13	Smith, Jenna	29-28	629	21.7	106-228	.465	0-0	,000	42-71	.592	61	102	163	5.6	72	1	18	43	29	9	254	8.8
21	Miller, Lydia	29-27	717	24.7	87-234	.372	35-84	.417	39-51	.765	18	75	93	3.2	39	0	88	68	1	16	248	8.6
33	Mauch, Caitlyn	28-0	493	17.6	78-177	.441	13-36	.361	18-28	.643	47	72	119	4.3	56	1	31	60	8	18	187	6.7
03	Caylon, Kara	26-0	439	16.9	55-159	.346	44-135	.326	11-15	.733	11	27	38	1.5	30	0	40	28	1	24	165	6.3
05	Nosal, Bayley	29-2	564	19.4	58-147	.395	34-94	.362	24-31	.774	27	78	105	3.6	52	0	42	54	1	18	174	6.0
20	Condon, Lacie	20-0	112	5.6	13-36	.361	2-8	.250	7-14	.500	3	11	14	0.7	11	0	14	17	0	16	35	1.8
52	Lee, Alisha	29-1	386	13.3	12-43	.279	0-1	.000	23-35	.657	28	58	86	3.0	49	1	23	24	4	14	47	1.6
34	Utz, Julie	15-0	58	3.9	2-4	.500	0-2	.000	3-5	.600	0	1	1	0.1	9	0	1	3	0	1	7	0.5
1	Team		1	- 1	1				1.		56	91	147		1.1			6		-	1	
	Total	29	5800		788-1857	.424	244-639	.382	341-481	.709	415	855	1270	43.8	499	8	478	531	103	248	2161	74.5
	Opponents	29	5800		629-1733	.363	171-564	.303	363-497	.730	324	729	1053	36.3	462	4	364	561	48	225	1792	61.8

TEAM STATISTICS	CED	OPP		Date	Opponent		Score	Att.
SCORING	2161	1792	+	11/14/08	POINT PARK	W	85-71	866
Points per game	74.5	61.8	+	11/15/08	MALONE	W	75-40	524
Scoring margin	+12.7			11/18/08	TAYLOR	W	63-56	374
FIELD GOALS-ATT	788-1857	629-1733		11/25/08	at Shawnee State	L	57-68	550
Field goal pct	.424	.363		12/2/08	at Central State	Ŀ	64-82	435
3 POINT FG-ATT	244-639	171-564		12/4/08	at Urbana	W	75-55	235
3-point FG pct	.382	.303		12/6/08 12/13/08	WILBERFORCE URBANA	W	90-54 76-64	460 274
				12/16/08	at Madonna	W	84-54	143
3-pt FG made per game	8.4	5.9	#	12/19/08	vs Saint Francis (III.)	w	77-70	68
FREE THROWS-ATT	341-481	363-497	#	12/20/08	vs Brewton-Parker	1	57-67	35
Free throw pct	.709	.730		12/30/08	SAINT FRANCIS (IND.)	W	70-47	217
F-Throws made per game	11.8	12.5	- P	1/3/09	RIO GRANDE	w	73-61	450
REBOUNDS	1270	1053		1/6/09	OHIO DOMINICAN	L.	57-62	275
Rebounds per game	43.8	36.3		1/10/09	WALSH	L	70-74	1150
Rebounding margin	+7.5	1.111		1/13/09	at Mount Vernon Nazarene	W	77-62	349
ASSISTS	478	364	- C. (*	1/17/09	at Malone	W	84-68	580
Assists per game	16.5	12.6		1/20/09	at Northwestern Ohio	W	81-63	126
TURNOVERS	531	561		1/24/09	DAEMEN	W	86-71	945
Turnovers per game	18.3	19.3		1/29/09	MOUNT VERNON NAZARENE	L	66-73	560
Turnover margin	+1.0	15.5		1/31/09 2/3/09	SHAWNEE STATE at Wilberforce	W	84-88 91-56	1875 285
		0.0		2/7/09	at Notre Dame	W	90-63	205
Assist/turnover ratio	0.9	0.6	- G	2/13/09	CARLOW	W	94-39	335
STEALS	248	225		2/14/09	POINT PARK	W.	68-60	1894
Steals per game	8.6	7.8	1.9	2/17/09	at Ursuline	W	78-56	200
BLOCKS	103	48	- L.A.	2/20/09	at Houghton	W	62-55	150
Blocks per game	3.6	1.7		2/21/09	at Roberts Wesleyan	W	80-54	175
ATTENDANCE	10199	4178	\$	2/28/09	at Shawnee State	1	47-59	600
Home games-Avg/Game	14-728	13-313						
Neutral site-Avg/Game		2-52	+	American Mic Cedarville Cl Warner Class				
Score by Periods 1st	2nd Totals			AMC Showca	7.1			

1020	1141	2161
800	992	1792
	1000	1020 1141 800 992

..............

00000000

00

000

\$ AMC Showcase

### TEAM STATISTICS

				Total		3-Point	ers	Free th	rows		Rebo	unds								
Opponent	Date	Score		fg-fga	pct	3fg-fga	pct	ft-fta	pct	off	def	tot	avg	pf	a	t/o	blk	stl	pts	avg
POINT PARK	11/14/08	85-71	W	27-72	.375	10-27	.370	21-27	.778	19	31	50	50.0	20	17	20	1	10	85	85.0
MALONE	11/15/08	75-40	W	30-66	.455	6-19	.316	9-10	.900	11	28	39	44.5	16	14	9	1	6	75	80.0
TAYLOR	11/18/08	63-56	W	24-61	.393	9-22	.409	6-10	.600	12	24	36	41.7	15	14	17	4	9	63	74.3
at Shawnee State	11/25/08	57-68	1	22-67	.328	5-19	.263	8-14	.571	18	35	53	44.5	20	13	21	6	4	57	70.0
at Central State	12/2/08	64-82	L	25-69	.362	5-22	.227	9-16	.563	22	23	45	44.6	18	10	24	2	4	64	68.8
at Urbana	12/4/08	75-55	W	28-58	.483	11-23	.478	8-12	.667	12	26	38	43.5	16	13	24	4	13	75	69.8
WILBERFORCE	12/6/08	90-54	W	31-61	.508	9-18	.500	19-29	.655	15	39	54	45.0	20	21	21	2	4	90	72.7
URBANA	12/13/08	76-64	W	29-68	.426	2-15	.133	16-21	.762	14	41	55	46.2	16	19	17	3	8	76	73.1
at Madonna	12/16/08	84-54	W	34-68	.500	10-29	.345	6-10	.600	13	30	43	45.9	19	24	13	4	9	84	74.3
vs Saint Francis (III.)	12/19/08	77-70	W	29-59	.492	7-15	.467	12-19	.632	13	29	42	45.5	21	19	25	2	9	77	74.6
vs Brewton-Parker	12/20/08	57-67	L	22-54	.407	1-11	.091	12-14	.857	9	25	34	44.5	22	9	22	4	7	57	73.0
SAINT FRANCIS (IND.)	12/30/08	70-47	W	25-65	.385	7-19	.368	13-17	.765	14	33	47	44.7	13	15	11	5	15	70	72.8
RIO GRANDE	1/3/09	73-61	W	24-59	.407	11-22	.500	14-17	.824	8	27	35	43.9	18	18	15	2	7	73	72.8
OHIO DOMINICAN	1/6/09	57-62	L	20-50	.400	9-16	.563	8-12	.667	6	28	34	43.2	16	14	17	6	7	57	71.6
WALSH	1/10/09	70-74	L	28-70	.400	8-25	.320	6-15	.400	16	26	42	43.1	15	18	18	4	9	70	71.5
at Mount Vernon Nazarene	1/13/09	77-62	W	29-63	.460	10-24	.417	9-13	.692	16	27	43	43.1	10	20	16	7	7	77	71.9
at Malone	1/17/09	84-68	W	33-62	.532	16-32	.500	2-4	.500	11	18	29	42.3	19	23	16	3	4	84	72.6
at Northwestern Ohio	1/20/09	81-63	W	31-73	.425	14-26	.538	5-7	.714	19	35	54	42.9	15	23	26	4	5	81	73.1
DAEMEN	1/24/09	86-71	W	26-60	.433	10-20	.500	24-34	.706	13	29	42	42.9	12	18	15	2	10	86	73.7
MOUNT VERNON NAZAR	1/29/09	66-73	L	28-62	.452	3-18	.167	7-10	.700	14	21	35	42.5	16	14	22	2	9	66	73.3
SHAWNEE STATE	1/31/09	84-88	L	27-65	.415	14-31	.452	16-19	.842	19	23	42	42.5	24	16	24	2	4	84	73.9
at Wilberforce	2/3/09	91-56	W	32-71	.451	10-23	.435	17-23	.739	18	37	55	43.0	17	15	17	6	13	91	74.6
at Notre Dame	2/7/09	90-63	W	35-79	.443	9-28	.321	11-15	.733	18	35	53	43.5	21	23	11	4	10	90	75.3
CARLOW	2/13/09	94-39	W	34-74	.459	11-20	.550	15-19	.789	22	39	61	44.2	16	25	11	7	5	94	76.1
POINT PARK	2/14/09	68-60	W	18-66	.273	3-24	.125	29-39	.744	20	35	55	44.6	18	9	17	5	14	68	75.8
at Ursuline	2/17/09	78-56	W	29-59	.492	9-25	.360	11-11	1.000	8	32	40	44.5	16	11	17	5	7	78	75.8
at Houghton	2/20/09	62-55	W	21-51	.412	8-22	.364	12-21	.571	9	24	33	44.0	16	17	23	0	18	62	75.3
at Roberts Wesleyan	2/21/09	80-54	W	31-68	.456	11-22	.500	7-8	.875	12	28	40	43.9	13	19	19	3	13	80	75.5
at Shawnee State	2/28/09	47-59	L	16-57	.281	6-22	.273	9-15	.600	14	27	41	43.8	21	7	23	3	8	47	74.5
Cedarville		2161		788-1857	.424	244-639	.382	341-481	.709	415	855	1270	43.8	499	478	531	103	248	2161	74.5
Opponents		1792		629-1733	.363	171-564	.303	363-497	.730	324	729	1053	36.3	462	364	561	48	225	1792	61.8

Games played: 29 Points/game: 74.5 FG Pct: 42.4 3FG Pct: 38.2 FT Pct: 70.9 Rebounds/game: 43.8 Assists/game: 16.5 Turnovers/game: 18.3 Assist/turnover ratio: 0.9 Steals/game: 8.6 Blocks/game: 3.6

### 2008-09 Women's Basketball Cedarville Opponent Game-by-Game (thru Feb. 28) All games

### **OPPONENT STATISTICS**

ŧ.					Total	(-1)	3-Point	ers	Free th	rows		Rebo	unds	1.1							
í.	Opponent	Date	Score		fg-fga	pct	3fg-fga	pct	ft-fta	pct	off	def	tot	avg	pf	a	Vo	bik	stl	pts	avg
	POINT PARK	11/14/08	85-71	W	28-62	.452	4-18	.222	11-15	.733	6	27	33	33.0	21	9	24	2	11	71	71.0
	MALONE	11/15/08	75-40	W	15-44	.341	2-12	.167	8-13	.615	4	26	30	31.5	14	6	24	0	1	40	55.5
j)	TAYLOR	11/18/08	63-56	W	20-55	.364	6-13	.462	10-10	1.000	11	28	39	34.0	14	13	22	2	5	56	55.7
ŀ	at Shawnee State	11/25/08	57-68	L	25-64	.391	5-16	.313	13-21	.619	11	32	43	36.2	17	14	14	7	10	68	58.8
	at Central State	12/2/08	64-82	L	30-63	.476	5-9	.556	17-22	.773	14	26	40	37.0	18	12	17	1	11	82	63.4
b.	at Urbana	12/4/08	75-55	W	20-61	.328	4-17	.235	11-11	1.000	15	20	35	36.7	15	11	24	1	8	55	62.0
	WILBERFORCE	12/6/08	90-54	W	17-63	.270	3-17	.176	17-24	.708	10	21	31	35.9	20	9	16	1	8	54	60.9
	URBANA	12/13/08	76-64	W	25-73	.342	6-16	.375	8-15	.533	12	27	39	36.2	19	14	13	0	6	64	61.2
i.	at Madonna	12/16/08	84-54	W	17-56	.304	5-24	.208	15-18	.833	11	24	35	36.1	10	10	17	1	5	54	60.4
ŝ.	vs Saint Francis (III.)	12/19/08	77-70	W	22-65	.338	8-32	.250	18-23	.783	15	21	36	36.1	17	15	20	3	13	70	61.4
	vs Brewton-Parker	12/20/08	57-67	L	21-56	.375	4-15	.267	21-25	.840	11	25	36	36.1	14	13	21	5	7	67	61.9
ç,	SAINT FRANCIS (IND.)	12/30/08	70-47	W	19-59	.322	5-23	.217	4-8	.500	9	29	38	36.2	17	16	19	2	5	47	60.7
	RIO GRANDE	1/3/09	73-61	W	20-53	.377	5-18	.278	16-21	.762	10	30	40	36.5	20	13	21	0	7	61	60.7
2	OHIO DOMINICAN	1/6/09	57-62	L	21-57	.368	8-22	.364	12-14	.857	10	27	37	36.6	15	13	15	0	3	62	60.8
i.	WALSH	1/10/09	70-74	L	25-58	.431	8-23	.348	16-23	.696	11	29	40	36.8	13	17	20	0	8	74	61.7
	at Mount Vernon Nazarene	1/13/09	77-62	W	22-63	.349	10-27	.370	8-9	.889	14	20	34	36.6	15	12	16	1	10	62	61.7
Ľ	at Malone	1/17/09	84-68	W	25-47	.532	7-14	.500	11-18	.611	7	19	26	36.0	9	14	20	0	7	68	62.1
Ű.	at Northwestern Ohio	1/20/09	81-63	W	19-59	.322	7-26	.269	18-22	.818	9	22	31	35.7	12	13	21	1	14	63	62.1
	DAEMEN	1/24/09	86-71	W	26-65	.400	10-27	.370	9-13	.692	11	26	37	35.8	20	20	19	4	7	71	62.6
2	MOUNT VERNON NAZAR	1/29/09	66-73	L	26-63	.413	8-26	.308	13-17	.765	16	22	38	35.9	14	19	21	0	7	73	63.1
	SHAWNEE STATE	1/31/09	84-88	L	27-61	.443	9-17	.529	25-32	.781	12	22	34	35.8	17	13	14	1	13	88	64.3
	at Wilberforce	2/3/09	91-56	W	22-77	.286	4-14	.286	8-17	.471	24	23	47	36.3	18	10	22	2	8	56	63.9
	at Notre Dame	2/7/09	90-63	W	23-62	.371	3-19	.158	14-20	.700	10	29	39	36.4	16	12	18	2	5	63	63.9
	CARLOW	2/13/09	94-39	W	13-54	.241	6-26	.231	7-13	.538	5	19	24	35.9	17	9	16	0	3	39	62.8
	POINT PARK	2/14/09	68-60	W	22-64	.344	6-18	.333	10-13	.769	10	33	43	36.2	23	4	24	2	7	60	62.7
	at Ursuline	2/17/09	78-56	W	18-59	.305	10-29	.345	10-16	.625	12	20	32	36.0	13	13	14	0	5	56	62.5
	at Houghton	2/20/09	62-55	W	20-49	.408	6-22	.273	9-12	.750	6	27	33	35.9	19	16	27	3	9	55	62.2
	at Roberts Wesleyan	2/21/09	80-54	W	22-60	.367	3-13	.231	7-11	.636	11	25	36	35.9	10	15	23	2	8	54	61.9
	at Shawnee State	2/28/09	47-59	L	19-61	.311	4-11	.364	17-21	.810	17	30	47	36.3	15	9	19	5	14	59	61.8
	Opponents		1792		629-1733	.363	171-564	.303	363-497	.730	324	729	1053	36.3	462	364	561	48	225	1792	61.8
	Cedarville		2161		788-1857	.424	244-639	.382	341-481	.709	415	855	1270	43.8	499	478	531	103	248	2161	74.5

Games played: 29 Points/game: 61.8 FG Pct: 36.3 3FG Pct: 30.3 FT Pct: 73.0

.

5

0

0.0

Rebounds/game: 36.3 Assists/game: 12.6 Turnovers/game: 19.3 Assist/turnover ratio: 0.6 Steals/game: 7.8 Blocks/game: 1.7

### 2008-09 Women's Basketball Cedarville Game-by-Game Points-Rebounds-Assists (thru Feb. 28) All games

				03	05	10	12	13	15	20
Opponent	Date	Score	-	CAYTON,KAR	NOSAL, BAYL	HURLEY,RAC	SIEMON,AUB	SMITH, JENN	LEMON,ALIS	CONDON,LAC
POINT PARK	11/14/08	85-71	W	6-2-2	4-4-0	13-0-6	12-15-0	12-9-0	27-5-3	DNP
MALONE	11/15/08	75-40	W	5-2-2 3-1-1	6-7-4 4-3-1	5-1-1 14-0-1	15-6-1 4-1-0	6-7-0 5-10-1	9-3-1 20-10-7	7-2-1 DNP
TAYLOR	11/18/08	63-56	W	3-1-1	4-3-1 0-8-4	4-4-0	10-9-1	10-3-3	14-4-4	DNP
at Shawnee State	11/25/08 12/2/08	57-68 64-82	L	11-2-1 8-3-2	5-4-0	4-4-0	15-11-0	3-3-0	3-3-2	DNP
at Central State at Urbana	12/2/08	75-55	L W	10-2-2	9-5-1	15-3-1	10-9-0	4-4-1	12-5-2	DNP
VILBERFORCE	12/6/08	90-54	W	8-2-2	6-4-1	6-0-2	17-9-1	11-7-2	16-9-5	DNP
JRBANA	12/13/08	76-64	W	5-3-0	5-5-3	7-3-0	21-9-0	14-5-0	5-7-8	4-2-1
at Madonna	12/16/08	84.54	W	7-1-2	3-2-2	0-1-3	10-10-2	17-7-0	18-3-8	2-2-2
s Saint Francis (III.)	12/19/08	84-54 77-70	W	12-1-1	9-5-1	5-5-1	18-6-2	20-10-1	5-4-9	2-2-1
s Brewton-Parker	12/20/08	57-67	ï	0-1-0	4-0-0	7-2-1	6-6-1	11-8-0	17-4-5	2-0-1
AINT FRANCIS (IND.)	12/30/08	70-47	W	DNP	4-4-1	12-7-1	11-6-0	6-5-2	26-7-4	0-1-1
RIO GRANDE	1/3/09	73-61	W	DNP	8-3-1	10-4-2	6-11-1	13-3-2	18-2-6	0-0-0
HIO DOMINICAN	1/6/09	57-62	L	DNP	0-1-1	14-3-5	5-6-1	8-7-0	14-4-2	2-0-1
VALSH	1/10/09	70-74	L	0-0-1	6-1-0	10-1-3	4-10-1	14-8-0	18-10-6	0-0-0
t Mount Vernon Nazaren	1/13/09	77-62	W	3-0-1	6-3-0	14-6-5	12-9-1	0-6-0	23-8-5	DNP
t Malone	1/17/09	84-68	W	12-0-2	7-3-3	11-0-4	8-5-0	4-2-1	22-6-5	0-1-1
t Northwestern Ohio	1/20/09	81-63	W	11-0-0	9-5-3	6-4-4	14-14-0	7-6-0	19-2-6	0-0-1
DAEMEN	1/24/09	86-71	W	13-1-1	2-4-0	8-1-0	8-13-0	15-1-1	11-4-7	2-1-0
OUNT VERNON NAZARENE	1/29/09	66-73	L	0-2-1	8-2-1	6-0-3	11-14-0	15-3-0	21-4-5	2-0-0
HAWNEE STATE	1/31/09	84-88 91-56	L	3-3-0	9-3-2	16-0-2	15-13-1	5-3-1	16-9-3 18-3-2	DNP 6-0-0
t Wilberforce	2/3/09	91-56	W	6-0-4 11-2-3	12-7-2 3-2-3	12-2-1 22-3-0	14-7-1 15-10-1	7-10-1 2-7-0	18-3-2	1-1-3
t Notre Dame CARLOW	2/7/09 2/13/09	90-63 94-39	W	8-4-5	3-2-3 8-5-4	17-0-3	10-11-1	12-8-0	11-6-3	2-1-0
OINT PARK	2/13/09 2/14/09	94-39 68-60	W	8-4-5 0-3-1	3-3-1	2-3-1	20-17-0	5-5-0	16-8-5	0-0-0
t Ursuline	2/17/09	78-56	W	3-0-2	16-3-1	3-1-2	18-13-2	8-1-0	15-6-4	3-0-0
t Houghton	2/20/09	62-55	W	0-2-0	8-2-1	0-2-7	10-9-0	7-5-0	22-6-5	0-0-1
t Roberts Wesleyan	2/21/09	80-54	W	8-1-1	8-2-1	17-2-6	8-12-2	12-7-1	8-6-4	0-1-0
t Shawnee State	2/28/09	47-59	L	12-0-3	2-5-0	1-5-1	7-12-0	1-3-1	12-2-1	DNP
							*			
a constant	Data	Course		21	33 MAUCH,CAIT	34 UTZ,JULIE	52 LEE,ALISHA			
pponent	Date	Score		MILLER,LYD	the second se					
OINT PARK	11/14/08	85-71	W	8-0-2	3-4-4	DNP 2-0-0	0-2-0 0-2-2			
ALONE	11/15/08	75-40	W	10-1-1 8-3-1	10-5-1 5-4-1	2-0-0 DNP	0-2-2			
AYLOR Shownoo State	11/18/08 11/25/08	63-56 57-68	W	2-3-0	6-6-0	0-0-0	0-1-0			
t Shawnee State	11/25/08	64-82	LL	15-2-3	11-6-2	0-0-0	0-4-0			
t Central State t Urbana	12/2/08	75-55	W	9-2-3	6-3-1	DNP	0-1-2			
	1 2 1 90 ( 1 / [ ]	10-00	vv	0-2-0	0-0-1		012			
	12/6/08	90.54	W.	9.2.5	10-12-2	3-0-1	4-2-0			
VILBERFORCE	12/6/08	90-54 76-64	W	9-3-5 7-4-4	10-12-2	3-0-1 DNP	4-2-0 4-6-0			
VILBERFORCE	12/6/08 12/13/08	76-64	W	7-4-4	10-12-2 4-7-3	DNP	4-6-0			
VILBERFORCE JRBANA t Madonna	12/6/08 12/13/08 12/16/08	76-64 84-54	W W	7-4-4 15-2-4	10-12-2 4-7-3 8-6-0	DNP 0-0-0	4-6-0 4-1-1			
VILBERFORCE IRBANA t Madonna s Saint Francis (III.)	12/6/08 12/13/08 12/16/08 12/19/08	76-64 84-54 77-70	W	7-4-4 15-2-4 4-4-1	10-12-2 4-7-3	DNP	4-6-0			
VILBERFORCE IRBANA t Madonna s Saint Francis (III.) s Brewton-Parker	12/6/08 12/13/08 12/16/08 12/19/08 12/20/08	76-64 84-54	W W W	7-4-4 15-2-4 4-4-1 6-2-1	10-12-2 4-7-3 8-6-0 0-0-1	DNP 0-0-0 DNP	4-6-0 4-1-1 2-2-1			
/ILBERFORCE RBANA t Madonna s Saint Francis (III.) s Brewton-Parker AINT FRANCIS (IND.)	12/6/08 12/13/08 12/16/08 12/19/08 12/20/08 12/20/08	76-64 84-54 77-70 57-67 70-47	W W W L	7-4-4 15-2-4 4-4-1 6-2-1 5-5-4	10-12-2 4-7-3 8-6-0 0-0-1 4-1-0 6-3-2 0-1-1	DNP 0-0-0 DNP 0-0-0 0-0-0 DNP	4-6-0 4-1-1 2-2-1 0-3-0 0-0-0 0-1-0			
/ILBERFORCE RBANA t Madonna s Saint Francis (III.) s Brewton-Parker AINT FRANCIS (IND.) IO GRANDE	12/6/08 12/13/08 12/16/08 12/19/08 12/20/08 12/30/08 1/3/09 1/6/09	76-64 84-54 77-70 57-67 70-47 73-61 57-62	W W W L W	7-4-4 15-2-4 4-4-1 6-2-1 5-5-4 18-5-5 12-5-3	10-12-2 4-7-3 8-6-0 0-0-1 4-1-0 6-3-2 0-1-1 DNP	DNP 0-0-0 DNP 0-0-0 0-0-0 DNP DNP	4-6-0 4-1-1 2-2-1 0-3-0 0-0-0 0-1-0 2-3-1			
/ILBERFORCE RBANA Madonna s Saint Francis (III.) s Brewton-Parker AINT FRANCIS (IND.) IO GRANDE HIO DOMINICAN	12/6/08 12/13/08 12/16/08 12/19/08 12/20/08 12/30/08 1/3/09 1/6/09 1/10/09	76-64 84-54 77-70 57-67 70-47 73-61 57-62 70-74	W W W L W W	7-4-4 15-2-4 4-4-1 6-2-1 5-5-4 18-5-5 12-5-3 11-4-6	10-12-2 4-7-3 8-6-0 0-0-1 4-1-0 6-3-2 0-1-1 DNP 7-3-1	DNP 0-0-0 DNP 0-0-0 0-0-0 DNP DNP DNP	4-6-0 4-1-1 2-2-1 0-3-0 0-0-0 0-1-0 2-3-1 0-1-0			
/ILBERFORCE RBANA Madonna s Saint Francis (III.) s Brewton-Parker AINT FRANCIS (IND.) IO GRANDE HIO DOMINICAN /ALSH	12/6/08 12/13/08 12/16/08 12/19/08 12/20/08 12/30/08 1/3/09 1/6/09 1/10/09 1/13/09	76-64 84-54 77-70 57-67 70-47 73-61 57-62 70-74 77-62	W L W W L L W	7-4-4 15-2-4 4-4-1 5-5-4 18-5-5 12-5-3 11-4-6 9-3-6	10-12-2 4-7-3 8-6-0 0-0-1 4-1-0 6-3-2 0-1-1 DNP 7-3-1 9-3-0	DNP 0-0-0 DNP 0-0-0 DNP DNP DNP DNP	4-6-0 4-1-1 2-2-1 0-3-0 0-0-0 0-1-0 2-3-1 0-1-0 1-1-2			
/ILBERFORCE RBANA Madonna s Saint Francis (III.) s Brewton-Parker AINT FRANCIS (IND.) IO GRANDE HIO DOMINICAN IALSH Mount Vernon Nazaren Malone	12/6/08 12/13/08 12/16/08 12/19/08 12/20/08 12/30/08 1/3/09 1/6/09 1/10/09 1/13/09 1/17/09	76-64 84-54 77-70 57-67 70-47 73-61 57-62 70-74 77-62 84-68	W W L W W L L W W	7-4-4 15-2-4 4-4-1 5-5-4 18-5-5 12-5-3 11-4-6 9-3-6 10-1-7	10-12-2 4-7-3 8-6-0 0-0-1 4-1-0 6-3-2 0-1-1 DNP 7-3-1 9-3-0 8-5-0	DNP 0-0-0 DNP 0-0-0 DNP DNP DNP DNP 0-0-0	4-6-0 4-1-1 2-2-1 0-3-0 0-0-0 2-3-1 0-1-0 1-1-2 2-2-0			
/ILBERFORCE RBANA Madonna Saint Francis (III.) Brewton-Parker AINT FRANCIS (IND.) IO GRANDE HIO DOMINICAN /ALSH Mount Vernon Nazaren Malone Northwestern Ohio	12/6/08 12/13/08 12/16/08 12/19/08 12/20/08 12/30/08 1/3/09 1/6/09 1/10/09 1/13/09 1/17/09 1/20/09	76-64 84-54 77-70 57-67 70-47 73-61 57-62 70-74 77-62 84-68 81-63	W W L W W L L W W W	7-4-4 15-2-4 4-4-1 5-5-4 18-5-5 12-5-3 11-4-6 9-3-6 10-1-7 9-4-8	10-12-2 4-7-3 8-6-0 0-0-1 4-1-0 6-3-2 0-1-1 DNP 7-3-1 9-3-0 8-5-0 4-6-0	DNP 0-0-0 DNP 0-0-0 DNP DNP DNP DNP 0-0-0 0-0-0	4-6-0 4-1-1 2-2-1 0-3-0 0-0-0 0-1-0 2-3-1 0-1-0 1-1-2 2-2-0 2-9-1			
/ILBERFORCE RBANA Madonna s Saint Francis (III.) s Brewton-Parker AINT FRANCIS (IND.) IO GRANDE HIO DOMINICAN /ALSH Mount Vernon Nazaren Malone Northwestern Ohio AEMEN	12/6/08 12/13/08 12/16/08 12/19/08 12/20/08 12/30/08 1/3/09 1/10/09 1/10/09 1/17/09 1/20/09 1/24/09	76-64 84-54 77-70 57-67 70-47 73-61 57-62 70-74 77-62 84-68 81-63 86-71	W W W L W W L W W W W W W W W W W W W W	7-4-4 15-2-4 4-4-1 5-5-4 18-5-5 12-5-3 11-4-6 9-3-6 10-1-7 9-4-8 17-3-4	10-12-2 4-7-3 8-6-0 0-0-1 4-1-0 6-3-2 0-1-1 DNP 7-3-1 9-3-0 8-5-0 4-6-0 8-2-2	DNP 0-0-0 DNP 0-0-0 DNP DNP DNP 0-0-0 0-0-0 0-0-0 0-0-0	4-6-0 4-1-1 2-2-1 0-3-0 0-0-0 0-1-0 2-3-1 0-1-0 1-1-2 2-2-0 2-9-1 2-8-3			
ILBERFORCE RBANA Madonna Saint Francis (III.) Brewton-Parker AINT FRANCIS (IND.) IO GRANDE HIO DOMINICAN MOUNT Vernon Nazaren Mount Vernon Nazaren Northwestern Ohio AEMEN OUNT VERNON NAZARENE	12/6/08 12/13/08 12/16/08 12/19/08 12/20/08 12/30/08 1/3/09 1/6/09 1/10/09 1/10/09 1/17/09 1/17/09 1/20/09 1/29/09	76-64 84-54 77-70 57-67 70-47 57-62 70-74 77-62 84-68 81-63 86-71 66-73	L & & & L & & & L & & & & & & & & & & &	7-4-4 15-2-4 4-4-1 5-5-4 18-5-5 12-5-3 11-4-6 9-3-6 10-1-7 9-4-8 17-3-4 3-4-3	10-12-2 4-7-3 8-6-0 0-0-1 4-1-0 6-3-2 0-1-1 DNP 7-3-1 9-3-0 8-5-0 4-6-0 8-2-2 0-1-1	DNP 0-0-0 DNP 0-0-0 DNP DNP DNP 0-0-0 0-0-0 0-0-0 0-0-0 0-0-0 0-0-0 DNP	4-6-0 4-1-1 2-2-1 0-3-0 0-1-0 2-3-1 0-1-0 1-1-2 2-2-0 2-9-1 2-8-3 0-1-0			
/ILBERFORCE RBANA Madonna Saint Francis (III.) Brewton-Parker AINT FRANCIS (IND.) IO GRANDE HIO DOMINICAN /ALSH Mount Vernon Nazaren Malone Northwestern Ohio AEMEN IOUNT VERNON NAZARENE HAWNEE STATE	12/6/08 12/13/08 12/16/08 12/19/08 12/20/08 12/30/08 1/3/09 1/6/09 1/10/09 1/13/09 1/13/09 1/20/09 1/29/09 1/29/09 1/31/09	76-64 84-54 77-70 57-67 70-47 73-61 57-62 70-74 77-62 84-68 81-63 86-71 66-73 84-88	W W W L W W L L W W W W L L	7-4-4 15-2-4 4-4-1 5-5-4 18-5-5 12-5-3 11-4-6 9-3-6 10-1-7 9-4-8 17-3-4 3-4-3 9-8-5	10-12-2 4-7-3 8-6-0 0-0-1 4-1-0 6-3-2 0-1-1 DNP 7-3-1 9-3-0 8-5-0 4-6-0 8-5-0 4-6-0 8-2-2 0-1-1 7-2-1	DNP 0-0-0 DNP 0-0-0 DNP DNP DNP 0-0-0 0-0-0 0-0-0 DNP DNP 0-0-0 0-0-0 DNP	4-6-0 4-1-1 2-2-1 0-3-0 0-1-0 2-3-1 0-1-0 1-1-2 2-2-0 2-9-1 2-8-3 0-1-0 4-0-1			
ILBERFORCE RBANA Madonna Saint Francis (III.) Brewton-Parker AINT FRANCIS (IND.) IO GRANDE HIO DOMINICAN ALSH Mount Vernon Nazaren Malone Northwestern Ohio AEMEN OUNT VERNON NAZARENE HAWNEE STATE Wilberforce	12/6/08 12/13/08 12/16/08 12/19/08 12/20/08 12/30/08 1/3/09 1/6/09 1/10/09 1/13/09 1/13/09 1/20/09 1/24/09 1/24/09 1/24/09 1/24/09	76-64 84-54 77-70 57-67 70-47 73-61 57-62 70-74 77-62 84-68 81-63 86-71 66-73 84-88 91-56	W W W L W W L L W W W V L L W	7-4-4 15-2-4 4-4-1 5-5-4 18-5-5 12-5-3 11-4-6 9-3-6 10-1-7 9-4-8 17-3-4 3-4-3 9-8-5 4-5-1	10-12-2 4-7-3 8-6-0 0-0-1 4-1-0 6-3-2 0-1-1 DNP 7-3-1 9-3-0 8-5-0 8-5-0 8-5-0 8-2-2 0-1-1 7-2-1 8-9-2	DNP 0-0-0 DNP 0-0-0 DNP DNP DNP 0-0-0 0-0-0 0-0-0 DNP DNP 2-1-0	4-6-0 4-1-1 2-2-1 0-3-0 0-1-0 2-3-1 0-1-0 1-1-2 2-2-0 2-9-1 2-8-3 0-1-0 4-0-1 2-3-1			
VILBERFORCE IRBANA t Madonna s Saint Francis (III.) s Brewton-Parker AINT FRANCIS (IND.) IO GRANDE HIO DOMINICAN VALSH t Mount Vernon Nazaren t Malone t Northwestern Ohio AEMEN IOUNT VERNON NAZARENE HAWNEE STATE t Wilberforce t Notre Dame	12/6/08 12/13/08 12/16/08 12/19/08 12/20/08 12/20/08 1/3/09 1/6/09 1/10/09 1/13/09 1/20/09 1/24/09 1/24/09 1/29/09 1/21/09 2/3/09 2/7/09	76-64 84-54 77-70 57-67 70-67 70-67 70-67 70-62 84-68 81-63 86-71 66-73 84-88 91-56 90-63	WWWLWWLLWWWWULLWW	7-4-4 15-2-4 4-4-1 5-5-4 18-5-5 12-5-3 11-4-6 9-3-6 10-1-7 9-4-8 17-3-4 3-4-3 9-8-5 4-5-1 3-5-3	10-12-2 4-7-3 8-6-0 0-0-1 4-1-0 6-3-2 0-1-1 DNP 7-3-1 9-3-0 8-5-0 4-6-0 8-2-2 0-1-1 7-2-1 8-9-2 15-8-1	DNP 0-0-0 DNP 0-0-0 DNP DNP DNP 0-0-0 0-0-0 0-0-0 DNP DNP 2-1-0 0-0-0	4-6-0 4-1-1 2-2-1 0-3-0 0-1-0 2-3-1 0-1-0 1-1-2 2-2-0 2-9-1 2-8-3 0-1-0 4-0-1 2-3-1 5-5-2			
VILBERFORCE IRBANA t Madonna s Saint Francis (III.) s Brewton-Parker AINT FRANCIS (IND.) NO GRANDE HIO DOMINICAN VALSH t Mount Vernon Nazaren t Malone t Northwestern Ohio AEMEN IOUNT VERNON NAZARENE HAWNEE STATE t Wilberforce t Notre Dame ARLOW	12/6/08 12/13/08 12/16/08 12/19/08 12/20/08 12/20/08 12/30/08 1/3/09 1/6/09 1/10/09 1/13/09 1/20/09 1/24/09 1/24/09 1/31/09 2/3/09 2/7/09 2/13/09	76-64 84-54 77-70 57-67 70-47 73-61 57-62 70-74 77-62 84-68 81-63 86-71 66-73 84-88 91-56 90-63 90-63 94-39	WWWLWWLLWWWWLLWWW	7-4-4 15-2-4 4-4-1 5-5-4 18-5-5 12-5-3 11-4-6 9-3-6 10-1-7 9-4-8 17-3-4 3-4-3 9-8-5 4-5-1 3-5-3 10-5-4	10-12-2 4-7-3 8-6-0 0-0-1 4-1-0 6-3-2 0-1-1 DNP 7-3-1 9-3-0 8-5-0 4-6-0 8-2-2 0-1-1 7-2-1 8-9-2 15-8-1 12-7-2	DNP 0-0-0 DNP 0-0-0 DNP DNP DNP 0-0-0 0-0-0 0-0-0 DNP 2-1-0 0-0-0 0-0-0 0-0-0 0-0-0 0-0-0	4-6-0 4-1-1 2-2-1 0-3-0 0-0-0 2-3-1 0-1-0 2-3-1 0-1-0 2-9-1 2-8-3 0-1-0 4-0-1 2-3-1 5-5-2 4-10-3			
/ILBERFORCE RBANA t Madonna s Saint Francis (III.) s Brewton-Parker AINT FRANCIS (IND.) IO GRANDE HIO DOMINICAN /ALSH t Mount Vernon Nazaren t Malone t Northwestern Ohio AEMEN IOUNT VERNON NAZARENE HAWNEE STATE t Wilberforce t Notre Dame ARLOW OINT PARK	12/6/08 12/13/08 12/19/08 12/19/08 12/20/08 12/20/08 1/3/09 1/3/09 1/10/09 1/13/09 1/17/09 1/20/09 1/24/09 1/24/09 1/31/09 2/3/09 2/7/09 2/13/09 2/14/09	76-64 84-54 77-70 57-67 70-47 73-61 57-62 70-74 77-62 84-68 81-63 86-71 66-73 84-88 91-63 90-63 90-63 94-39 68-60	WWWLWWLLWWWWLLWWWW	7-4-4 15-2-4 4-4-1 5-5-4 18-5-5 12-5-3 11-4-6 9-3-6 10-1-7 9-4-8 17-3-4 3-4-3 9-8-5 4-5-1 3-5-3 10-5-4 10-0-0	10-12-2 4-7-3 8-6-0 0-0-1 4-1-0 6-3-2 0-1-1 DNP 7-3-1 9-3-0 8-5-0 4-6-0 8-2-2 0-1-1 7-2-1 8-5-2 15-8-1 12-7-2 10-5-1	DNP 0-0-0 DNP 0-0-0 DNP DNP DNP 0-0-0 0-0-0 0-0-0 DNP 2-1-0 0-0-0 DNP 2-1-0 0-0-0 DNP 0-0-0 DNP	4-6-0 4-1-1 2-2-1 0-3-0 0-1-0 2-3-1 0-1-0 1-1-2 2-2-0 2-9-1 2-8-3 0-1-0 4-0-1 2-3-1 5-5-2 4-10-3 2-4-0			
/ILBERFORCE RBANA t Madonna s Saint Francis (III.) s Brewton-Parker AINT FRANCIS (IND.) IO GRANDE HIO DOMINICAN /ALSH t Mount Vernon Nazaren t Malone t Northwestern Ohio AEMEN IOUNT VERNON NAZARENE HAWNEE STATE t Wilberforce t Notre Dame ARLOW OINT PARK t Ursuline	12/6/08 12/13/08 12/16/08 12/19/08 12/20/08 12/20/08 1/3/09 1/3/09 1/10/09 1/10/09 1/13/09 1/20/09 1/24/09 1/24/09 1/24/09 2/3/09 2/3/09 2/13/09 2/14/09 2/17/09	76-64 84-54 77-70 57-67 70-47 73-61 57-62 84-68 81-63 86-71 66-73 84-88 91-56 90-63 94-39 68-60 78-56	WWWLWWLLWWWWLLWWWWW	7-4-4 15-2-4 4-4-1 5-5-4 18-5-5 12-5-3 12-5-3 12-4-6 9-3-6 10-1-7 9-4-8 17-3-4 3-4-3 9-8-5 4-5-1 3-5-3 10-5-4 10-5-4 10-0-0 4-2-0	10-12-2 4-7-3 8-6-0 0-0-1 4-1-0 6-3-2 0-1-1 DNP 7-3-1 9-3-0 8-5-0 4-6-0 8-2-2 0-1-1 7-2-1 8-9-2 15-8-1 12-7-2 10-5-1 8-5-0	DNP 0-0-0 DNP 0-0-0 DNP DNP DNP 0-0-0 0-0-0 DNP 2-1-0 0-0-0 DNP 2-1-0 0-0-0 DNP 0-0-0 0-0-0 0-0-0 0-0-0	4-6-0 4-1-1 2-2-1 0-3-0 0-1-0 2-3-1 0-1-0 1-1-2 2-2-0 2-9-1 2-8-3 0-1-0 4-0-1 2-3-1 2-3-1 5-5-2 4-10-3 2-4-0 0-5-0			
VILBERFORCE IRBANA t Madonna s Saint Francis (III.) s Brewton-Parker AINT FRANCIS (IND.) tIO GRANDE OHIO DOMINICAN VALSH t Mount Vernon Nazaren t Malone t Northwestern Ohio VAEMEN IOUNT VERNON NAZARENE HAWNEE STATE t Wilberforce t Notre Dame ARLOW OINT PARK t Ursuline t Houghton	12/6/08 12/13/08 12/19/08 12/20/08 12/20/08 12/30/08 1/3/09 1/10/09 1/10/09 1/10/09 1/10/09 1/17/09 1/20/09 1/24/09 1/24/09 2/3/09 2/7/09 2/14/09 2/14/09 2/17/09 2/12/09	76-64 84-54 77-70 57-67 70-47 73-61 57-62 70-74 77-62 84-68 81-63 86-71 66-73 84-88 91-56 90-63 94-394	**************************************	7-4-4 15-2-4 4-4-1 5-5-4 18-5-5 12-5-3 11-4-6 9-3-6 10-1-7 9-4-8 17-3-4 3-4-3 9-8-5 4-5-1 3-5-3 10-5-4 10-0-0 4-2-0 13-4-2	10-12-2 4-7-3 8-6-0 0-0-1 4-1-0 6-3-2 0-1-1 DNP 7-3-1 9-3-0 8-5-0 4-6-0 8-2-2 0-1-1 7-2-1 8-9-2 15-8-1 12-7-2 10-5-1 8-5-0 2-0-0	DNP 0-0-0 DNP 0-0-0 DNP DNP DNP 0-0-0 0-0-0 0-0-0 DNP 2-1-0 0-0-0 0-0-0 DNP 2-1-0 0-0-0 DNP DNP 2-1-0 0-0-0 DNP	4-6-0 4-1-1 2-2-1 0-3-0 0-0-0 2-3-1 0-1-0 1-1-2 2-2-0 2-9-1 2-8-3 0-1-0 4-0-1 2-3-1 5-5-2 4-10-3 2-4-0 0-5-0 0-1-1			
/ILBERFORCE RBANA Madonna s Saint Francis (III.) s Brewton-Parker AINT FRANCIS (IND.) IO GRANDE HIO DOMINICAN /ALSH Mount Vernon Nazaren Malone Northwestern Ohio AEMEN IOUNT VERNON NAZARENE HAWNEE STATE Wilberforce Notre Dame ARLOW OINT PARK Ursuline	12/6/08 12/13/08 12/16/08 12/19/08 12/20/08 12/20/08 1/3/09 1/3/09 1/10/09 1/10/09 1/13/09 1/20/09 1/24/09 1/24/09 1/24/09 2/3/09 2/3/09 2/13/09 2/14/09 2/17/09	76-64 84-54 77-70 57-67 70-47 73-61 57-62 84-68 81-63 86-71 66-73 84-88 91-56 90-63 94-39 68-60 78-56	WWWLWWLLWWWWLLWWWWW	7-4-4 15-2-4 4-4-1 5-5-4 18-5-5 12-5-3 12-5-3 12-5-3 12-5-3 10-1-7 9-3-6 10-1-7 3-5-3 10-5-4 10-0-0 4-2-0	10-12-2 4-7-3 8-6-0 0-0-1 4-1-0 6-3-2 0-1-1 DNP 7-3-1 9-3-0 8-5-0 4-6-0 8-2-2 0-1-1 7-2-1 8-9-2 15-8-1 12-7-2 10-5-1 8-5-0	DNP 0-0-0 DNP 0-0-0 DNP DNP DNP 0-0-0 0-0-0 DNP 2-1-0 0-0-0 DNP 2-1-0 0-0-0 DNP 0-0-0 0-0-0 0-0-0 0-0-0	4-6-0 4-1-1 2-2-1 0-3-0 0-1-0 2-3-1 0-1-0 1-1-2 2-2-0 2-9-1 2-8-3 0-1-0 4-0-1 2-3-1 2-3-1 5-5-2 4-10-3 2-4-0 0-5-0			

### 2008-09 Women's Basketball Cedarville Category Leaders (thru Feb. 28) All games

\*\*\*\*\*\*\*\*\*\*

.

.....

.

		Dee	Dec /C	Convine Avenue	r	Dto	Aurall
							Avg/0
							15.9
							11.9
							9.0
							8.
							8.
							6.
							6.
Cayton, Kara							6.
Lee, Alisha		47	1.6	Condon, Lacie	20		1.5
Condon, Lacie	20	35	1.8	Lee, Alisha	29	47	1.
Utz, Julie	15	7	0.5	Utz, Julie	15	7	0.
				TEAM	29	0	0.0
FG Percentage	FG	Att	Pct	Field Goal Attempts	G	Att	Att/
	120						12.2
							8.1
							8.
							7.9
							7.0
				Stenon, Austey	22	661	1.
				Field Cools Made	6	Made	Made/
							Made/0
							4.
							3.3
Lee, Alisha	12	43	,279				3.4
				Miller, Lydia	29	87	3.0
3-Point Percentage	3FG	Att	Pct	3-Point FG Attempts	G	Att	Att/(
Lemon, Alison	68	136	.500	Hurley, Rachel	29	143	4.9
Miller, Lydia	35	84	.417	Lemon, Alison	29	136	4.7
Nosal, Bayley	34	94	.362	Cayton, Kara	26	135	5.2
Mauch, Caitlyn	13	36	.361	Nosal, Bayley	29	94	3.2
	48	143	.336		29	84	2.9
	44			and the second			
the second s				3-Point FG Made	G	Made	Made/(
							2.3
							1.7
	U	-					1.7
							1.2
				Nosal, Bayley	29	54	1.2
Free Throw Percent	FG	Att	Pct	Free Throw Attempts	G	Att	Att/C
							4.0
							3.4
							2.4
	39	51	.765	Miller, Lydia	29	51	1.8
Cayton, Kara	11	15	.733	Lee, Alisha	29	35	1.2
Lemon, Alison	67	99	.677				
Lee, Alisha	23	35	.657	Free Throws Made	G	Made	Made/(
Mauch, Caitlyn				Siemon, Aubrey	29	94	3.2
							2.3
and the second se							1,4
							1.3
and the second s		-7	1000				0.8
				18		2.4	0.0
	Condon, Lacie Utz, Julie FG Percentage Siemon, Aubrey Utz, Julie Smith, Jenna Lemon, Alison Mauch, Caitlyn Nosal, Bayley Hurley, Rachel Miller, Lydia Condon, Lacie Cayton, Kara Lee, Alisha 3-Point Percentage Lemon, Alison Miller, Lydia Nosal, Bayley Mauch, Caitlyn Hurley, Rachel Cayton, Kara Condon, Lacie Utz, Julie Lee, Alisha Free Throw Percent Hurley, Rachel Siemon, Aubrey Nosal, Bayley Miller, Lydia Cayton, Kara Lee, Alisha	Lemon, Alison29Siemon, Aubrey29Hurley, Rachel29Smith, Jenna29Miller, Lydia29Mauch, Caitlyn28Nosal, Bayley29Cayton, Kara26Lee, Alisha29Condon, Lacie20Utz, Julie15FG PercentageFG Siemon, Aubrey120Utz, Julie2Smith, Jenna106Lemon, Alison157Mauch, Caitlyn78Nosal, Bayley58Hurley, Rachel100Miller, Lydia87Condon, Lacie13Cayton, Kara55Lee, Alisha123-Point Percentage3FGLemon, Alison68Miller, Lydia35Nosal, Bayley34Mauch, Caitlyn13Hurley, Rachel48Cayton, Kara44Condon, Lacie2Utz, Julie0Lee, Alisha0Free Throw PercentFGHurley, Rachel13Siemon, Aubrey94Nosal, Bayley24Miller, Lydia39Cayton, Kara11Lemon, Alison67Lee, Alisha23Mauch, Caitlyn18Utz, Julie3Smith, Jenna42	Lemon, Alison         29         449           Siemon, Aubrey         29         334           Hurley, Rachel         29         261           Smith, Jenna         29         254           Miller, Lydia         29         248           Mauch, Caitlyn         28         187           Nosal, Bayley         29         174           Cayton, Kara         26         165           Lee, Alisha         29         47           Condon, Lacie         20         35           Utz, Julie         15         7           FG Percentage         FG         Att           Siemon, Aubrey         120         221           Utz, Julie         2         4           Smith, Jenna         106         228           Lemon, Alison         157         354           Mauch, Caitlyn         78         177           Nosal, Bayley         58         147           Hurley, Rachel         100         254           Miller, Lydia         87         234           Condon, Lacie         13         36           Cayton, Kara         55         159           Lee, Alisha         12	Lemon, Alison         29         449         15.5           Siemon, Aubrey         29         334         11.5           Hurley, Rachel         29         261         9.0           Smith, Jenna         29         254         8.8           Miller, Lydia         29         248         8.6           Mauch, Caitlyn         28         187         6.7           Nosal, Bayley         29         174         6.0           Cayton, Kara         26         165         6.3           Lee, Alisha         29         47         1.6           Condon, Lacie         20         35         1.8           Utz, Julie         15         7         0.5           FG Percentage         FG         Att         Pct           Siemon, Aubrey         120         221         .543           Utz, Julie         2         4         .500           Smith, Jenna         106         228         .465           Lemon, Alison         157         354         .444           Mauch, Caitlyn         78         177         .441           Nosal, Bayley         58         147         .95           Hurley, Ra	Lemon, Alison         29         449         15.5         Lemon, Alison           Siemon, Aubrey         29         334         11.5         Siemon, Aubrey           Murley, Rachel         29         261         9.0         Hurley, Rachel           Smith, Jenna         29         254         8.8         Smith, Jenna           Miller, Lydia         29         248         8.6         Miller, Lydia           Mauch, Caitlyn         28         8.6         Miller, Lydia           Mauch, Caitlyn         28         15.6         Soith, Jenna           Cayton, Kara         26         165         6.3         Nosal, Bayley           Lee, Alisha         29         47         1.6         Condon, Lacie           Condon, Lacie         20         35         1.8         Lee, Alisha           Utz, Julie         15         7         0.5         Utz, Julie           Siemon, Aubrey         120         221         .543         Lemon, Alison           Murley, Rachel         100         254         .365         Murley, Rachel           Mauch, Caitlyn         78         177         .444         Siemon, Aubrey           Mosal, Bayley         58         147	Lemon, Alison         29         449         15.5         Lemon, Alison         29           Siemon, Aubrey         29         334         11.5         Siemon, Aubrey         29           Smith, Jenna         29         254         8.8         Smith, Jenna         29           Mauch, Caitlyn         28         187         6.7         Mauch, Caitlyn         28           Mauch, Caitlyn         28         187         6.7         Mauch, Caitlyn         28           Cayton, Kara         26         155         6.3         Nosal, Bayley         29           Lee, Alisha         29         47         1.6         Condon, Lacie         20           Condon, Lacie         20         35         1.8         Lee, Alisha         29           Utz, Julie         15         7         0.5         Utz, Julie         15           Siemon, Aubrey         120         221         543         Eemon, Alison         29           Mutz, Julie         24         .500         Hurley, Rachel         29           Siemon, Aubrey         120         221         .543         Murley, Rachel         29           Soal, Bayley         78         177         .441 <t< td=""><td>Lemon, Alison       29       449       15.5         Siemon, Aubrey       29       334       11.5       Siemon, Aubrey       29       334         Siemor, Aubrey       29       334       11.5       Siemon, Aubrey       29       334         Smith, Jenna       29       254       8.8       Smith, Jenna       29       248         Mulch, Caitlyn       28       8.6       Mulch, Caitlyn       28       187         Nosal, Bayley       29       174       6.0       Cayton, Kara       26       165         Condon, Lacie       20       35       1.8       Lee, Alisha       29       47         Lee, Alisha       29       47       1.6       Condon, Lacie       20       35         Condon, Lacie       20       21       543       Hurey, Rachel       29       0         FG Percentage       FG       Att       Pet       Petal Goal Attempts       G       Att         Siemon, Aubrey       120       221       .543       Hurley, Rachel       29       228         Mauch, Caitlyn       78       177       .441       Smith, Jenna       29       228         Mauch, Caitlyn       13       36</td></t<>	Lemon, Alison       29       449       15.5         Siemon, Aubrey       29       334       11.5       Siemon, Aubrey       29       334         Siemor, Aubrey       29       334       11.5       Siemon, Aubrey       29       334         Smith, Jenna       29       254       8.8       Smith, Jenna       29       248         Mulch, Caitlyn       28       8.6       Mulch, Caitlyn       28       187         Nosal, Bayley       29       174       6.0       Cayton, Kara       26       165         Condon, Lacie       20       35       1.8       Lee, Alisha       29       47         Lee, Alisha       29       47       1.6       Condon, Lacie       20       35         Condon, Lacie       20       21       543       Hurey, Rachel       29       0         FG Percentage       FG       Att       Pet       Petal Goal Attempts       G       Att         Siemon, Aubrey       120       221       .543       Hurley, Rachel       29       228         Mauch, Caitlyn       78       177       .441       Smith, Jenna       29       228         Mauch, Caitlyn       13       36

### 2008-09 Women's Basketball Cedarville Category Leaders (thru Feb. 28) All games

Rebounds	G	Reb	Reb/G
Siemon, Aubrey	29	283	9.8
Smith, Jenna	29	163	5.6
Lemon, Alison	29	157	5.4
Mauch, Caitlyn	28	119	4.3
Nosal, Bayley	29	105	3.6
Rebound Average	G	Reb	Avg/G
Siemon, Aubrey	29	283	9.8
Smith, Jenna	29	163	5.6
Lemon, Alison	29	157	5.4
Mauch, Caitlyn	28	119	4.3
Nosal, Bayley	29	105	3.6
Offensive Rebounds	G	No.	Avg/G
Siemon, Aubrey	29	96	3.3
Smith, Jenna	29	61	2.1
Lemon, Alison	29	56	1.9
Mauch, Caitlyn	28	47	1.7
Lee, Alisha	29	28	1.0
Defensive Rebounds	G	No.	Avg/G
Siemon, Aubrey	29	187	6.4
Smith, Jenna	29	102	3.5
Lemon, Alison	29	101	3.5
Nosal, Bayley	29	78	2.7
Miller, Lydia	29	75	2.6
Fouls	G	No.	Per/G
Lemon, Alison	29	74	2.6
Smith, Jenna	29	72	2.5
Siemon, Aubrey	29	63	2.2
Mauch, Caitlyn	28	56	2.0
Nosal, Bayley	29	52	1.8
Foulouts	G	No.	
Lemon, Alison	29	4	
Lee, Alisha	29	1	
Mauch, Caitlyn	28	1	
Siemon, Aubrey	29	1	
Smith, Jenna	29	1	

Assists	G	No.	Ast/G	
Lemon, Alison	29	134	4.6	
Miller, Lydia	29	88	3.0	
Hurley, Rachel	29	67	2.3	
Nosal, Bayley	29	42	1.4	
Cayton, Kara	26	40	1.5	
Steals	G	No.	St1/G	
Lemon, Alison	29	71	2.4	
Hurley, Rachel	29	33	1.1	
Siemon, Aubrey	29	28	1.0	
Cayton, Kara	26	24	0.9	
Mauch, Caitlyn	28	18	0.6	
Nosal, Bayley	29	18	0.6	
Blocked Shots	G	No.	B1k/G	
Siemon, Aubrey	29	43	1.5	
Smith, Jenna	29	29	1.0	
Lemon, Alison	29	13	0.4	
Mauch, Caitlyn	28	8	0.3	
Lee, Alisha	29	4	0.1	
Minutes	G	No.	Min/G	
Lemon, Alison	29	837	28.9	
Siemon, Aubrey,	29	808	27.9	
Hurley, Rachel	29	757	26.1	
Miller, Lydia	29	717	24.7	
Smith, Jenna	29	629	21.7	
Turnovers	G	No.	TO/G	
Lemon, Alison	29	112	3.9	
Miller, Lydia	29	68	2.3	
Siemon, Aubrey	29	62	2.1	
Mauch, Caitlyn	28	60	2.1	
Nosal, Bayley	29	54	1.9	
Hurley, Rachel	29	54	1.9	
Hurley, Rachel	29	54	1.	9

1 1 1

-

1

### #03 Cayton, Kara

			Tota	1	3-Point	ers	Free th	rows		Rebou	nds								
Opponent	Date g	s min	fg-fga	pct	3fg-fga	pct	ft-fta	pct	off	def	tot	avg	pf	a	t/o	blk	stl	pts	avg
POINT PARK	11/14/08	15	2-8	.250	2-8	.250	0-0	.000	0	2	2	2.0	2	0	2	1	0	1	6
MALONE	11/15/08	23	2-6	.333	1-5	.200	0-0	.000	0	2	2	2.0	0	0	2	0	0	0	5
TAYLOR	11/18/08	14	1-5	.200	1-5	.200	0-0	.000	0	1	1	1.7	1	0	1	0	0	1	3
at Shawnee State	11/25/08	21	4-14	.286	3-10	.300	0-1	.000	1	1	2	1.8	4	0	1	0	0	0	11
at Central State	12/2/08	20	2-7	.286	2-7	.286	2-2	1.000	2	1	3	2.0	1.1	0	2	3	0	1	8
at Urbana	12/4/08	26	3-6	.500	3-6	.500	1-2	.500	2	0	2	2.0	1	0	2	1	0	0	10
WILBERFORCE	12/6/08	22	3-7	.429	2-4	.500	0-0	.000	0	2	2	2.0	1	0	2	4	0	0	8
URBANA	12/13/08	17	1-7	.143	0-3	.000	3-3	1.000	0	3	3	2.1	0	0	0	0	1	1	5
at Madonna	12/16/08	19	3-9	.333	1-7	.143	0-0	.000	1	0	1	2.0	2	0	2	1	0	1	7
vs Saint Francis (III.)	12/19/08	18	4-6	667	4-6	.667	0-0	.000	0	1	1	1.9	1	0	1	1	0	0	12
vs Brewton-Parker	12/20/08	7	0-2	.000	0-1	.000	0-0	.000	1	0	1	1.8	2	0	0	0	0	0	0
WALSH	1/10/09	9	0-3	.000	0-3	.000	0-0	.000	0	0	0	1.7	1	0	1	1	0	0	0
at Mount Vernon Nazarene	1/13/09	10	1-4	.250	1-4	.250	0-0	.000	0	0	0	1.5	0	0	1	0	0	1	3
at Malone	1/17/09	13	4-5	.800	4-5	.800	0-0	.000	0	0	0	1.4	0	0	2	1	0	0	12
at Northwestern Ohio	1/20/09	17	4-7	.571	3-5	.600	0-0	.000	0	0	0	1.3	0	0	0	2	0	1	11
DAEMEN	1/24/09	16	3-6	.500	3-6	.500	4-4	1.000	0	1	1	1.3	0	0	1	1	0	2	13
MOUNT VERNON NAZAR	1/29/09	11	0-3	.000	0-3	.000	0-0	.000	1	1	2	1.4	1	0	1	0	0	0	0
SHAWNEE STATE	1/31/09	12	1-5	.200	1-5	.200	0-0	.000	0	3	3	1.4	3	0	0	2	0	0	3
at Wilberforce	2/3/09	20	2-6	.333	2-6	.333	0-0	.000	0	0	0	1.4	2	0	4	1	0	0	6
at Notre Dame	2/7/09	20	4-8	.500	3-6	.500	0-0	.000	1	1	2	1.4	2	0	3	1	0	2	11
CARLOW	2/13/09	24	3-6	.500	2-4	.500	0-1	.000	1	3	4	1.5	0	0	5	0	0	3	8
POINT PARK	2/14/09	16	0-7	.000	0-7	.000	0-0	.000	1	2	3	1.6	1	0	1	1	0	0	0
at Ursuline	2/17/09	16	1-3	.333	1-3	.333	0-0	.000	0	0	0	1.5	0	0	2	2	0	2	3
at Houghton	2/20/09	10	0-3	.000	0-3	.000	0-0	.000	0	2	2	1.5	3	0	0	1	0	5	0
at Roberts Wesleyan	2/21/09	18	3-6	.500	2-4	.500	0-0	.000	0	1	1	1.5	0	0	1	2	0	0	8
at Shawnee State	2/28/09	25	4-10	.400	3-9	.333	1-2	.500	0	0	0	1.5	2	0	3	2	0	3	12
Totals	(	) 439	55-159	.346	44-135	.326	11-15	.733	11	27	38	1.5	30	0	40	28	1	24	165

Games played: 26 Minutes/game: 16.9 Points/game: 6.3 FG Pct: 34.6 3FG Pct: 32.6 FT Pct: 73.3

**x x x** 

-

-

-

-

\*\*\*\*\*\*

-

ł

ę

.....

ø

....

Rebounds/game: 1.5 Assists/game: 1.5 Turnovers/game: 1.1 Assist/turnover ratio: 1.4 Steals/game: 0.9 Blocks/game: 0.0

### #05 Nosal, Bayley

				Tota	I = I	3-Poir	ters	Free th	rows		Rebou	inds	- I							
Opponent	Date	gs	min	fg-fga	pct	3fg-fga	pct	ft-fta	pct	off	def	tot	avg	pf	a	t/o	blk	sti	pts	avg
POINT PARK	11/14/08		21	2-5	.400	0-1	.000	0-0	.000	0	4	4	4.0	2	0	0	2	0	0	4
MALONE	11/15/08		23	3-6	.500	0-3	.000	0-0	.000	2	5	7	5.5	2	0	4	2	0	1	6
TAYLOR	11/18/08		18	1-4	.250	1-2	.500	1-2	.500	2	1	3	4.7	3	0	1	1	0	0	4
at Shawnee State	11/25/08		20	0-2	.000	0-2	.000	0-0	.000	2	6	8	5.5	1	0	4	1	1	0	0
at Central State	12/2/08		21	1-8	.125	1-6	.167	2-4	.500	2	2	4	5.2	1	0	0	5	0	0	5
at Urbana	12/4/08		23	4-8	.500	1-4	.250	0-2	.000	1	4	5	5.2	2	0	1	4	0	7	9
WILBERFORCE	12/6/08		15	2-6	.333	2-3	.667	0-0	.000	3	1	4	5.0	4	0	1	2	0	0	6
URBANA	12/13/08		21	2-7	.286	1-2	.500	0-0	.000	0	5	5	5.0	3	0	3	1	0	0	5
at Madonna	12/16/08		18	1-4	.250	1-3	.333	0-0	.000	0	2	2	4.7	2	0	2	1	0	0	3
vs Saint Francis (III.)	12/19/08		21	2-3	.667	1-2	.500	4-4	1.000	4	1	5	4.7	4	0	1	3	0	1	9
vs Brewton-Parker	12/20/08		19	2-4	.500	0-0	.000	0-0	.000	0	0	0	4.3	0	0	0	2	0	0	4
SAINT FRANCIS (IND.)	12/30/08		19	0-4	.000	0-4	.000	4-4	1.000	0	4	4	4.3	0	0	1	1	0	0	4
RIO GRANDE	1/3/09		21	3-7	.429	2-4	.500	0-1	.000	1	2	3	4.2	2	0	1	2	0	0	8
OHIO DOMINICAN	1/6/09		18	0-1	.000	0-1	.000	0-0	.000	1	0	1	3.9	3	0	1	4	0	0	0
WALSH	1/10/09		14	2-4	.500	2-4	.500	0-0	.000	0	1	1	3.7	0	0	0	1	0	1	6
at Mount Vernon Nazarene	1/13/09		17	2-4	.500	2-4	.500	0-0	.000	0	3	3	3.7	2	0	0	1	0	0	6
at Malone	1/17/09		19	3-7	.429	1-5	.200	0-0	.000	1	2	3	3.6	3	0	3	1	0	1	7
at Northwestern Ohio	1/20/09		18	3-6	.500	3-5	.600	0-0	.000	2	3	5	3.7	0	0	3	2	0	0	9
DAEMEN	1/24/09		21	0-2	.000	0-2	.000	2-2	1.000	0	4	4	3.7	0	0	0	1	0	1	2
MOUNT VERNON NAZAR	1/29/09		17	2-5	.400	1-4	.250	3-3	1.000	0	2	2	3.7	2	0	1	1	0	0	8
SHAWNEE STATE	1/31/09		20	3-5	.600	3-5	.600	0-0	.000	1	2	3	3.6	4	0	2	4	0	0	9
at Wilberforce	2/3/09		23	5-8	.625	2-4	.500	0-0	.000	1	6	7	3.8	1	0	2	3	0	2	12
at Notre Dame	2/7/09		19	1-5	.200	1-4	.250	0-0	.000	0	2	2	3.7	1	0	3	0	0	0	3
CARLOW	2/13/09		18	2-4	.500	2-2	1.000	2-2	1.000	1	4	5	3.8	2	0	4	0	0	0	8
POINT PARK	2/14/09	*	18	0-4	.000	0-3	.000	3-4	.750	~1	2	3	3.7	0	0	1	1	0	1	3
at Ursuline	2/17/09		23	6-8	.750	3-5	.600	1-1	1.000	0	3	3	3.7	3	0	1	1	0	0	16
at Houghton	2/20/09		21	2-6	.333	2-6	.333	2-2	1.000	1	1	2	3.6	2	0	1	5	0	2	8
at Roberts Wesleyan	2/21/09		16	3-4	.750	2-2	1.000	0-0	.000	0	2	2	3.6	2	0	1	2	0	0	8
at Shawnee State	2/28/09		22	1-6	.167	0-2	.000	0-0	.000	1	4	5	3.6	1	0	0	0	0	1	2
Totals		2	564	58-147	.395	34-94	.362	24-31	.774	27	78	105	3.6	52	0	42	54	1	18	174

Games played: 29 Minutes/game: 19.4 Points/game: 6.0 FG Pct: 39.5 3FG Pct: 36.2 FT Pct: 77.4 Rebounds/game: 3.6 Assists/game: 1.4 Turnovers/game: 1.9 Assist/turnover ratio: 0.8 Steals/game: 0.6 Blocks/game: 0.0 

### #10 Hurley, Rachel

				Tota		3-Poin	ters	Free th	rows		Rebou	nds								
Opponent	Date	gs	min	fg-fga	pct	3fg-fga	pct	ft-fta	pct	off	def	tot	avg	pf	a	t/o	blk	stl	pts	avg
POINT PARK	11/14/08	*	27	4-11	.364	3-7	.429	2-2	1.000	0	0	0	0.0	1	0	6	1	0	2	13
MALONE	11/15/08	*	19	2-7	.286	1-3	.333	0-0	.000	0	1	1	0.5	2	0	1	0	1	3	5
TAYLOR	11/18/08	*	29	5-9	.556	2-5	.400	2-2	1.000	0	0	0	0.3	2	0	1	2	0	1	14
at Shawnee State	11/25/08	*	25	1-5	.200	0-1	.000	2-2	1.000	1	3	4	1.3	1	0	0	3	0	0	4
at Central State	12/2/08		17	2-6	.333	0-2	.000	0-0	.000	0	1	1	1.2	3	0	1	1	0	0	4
at Urbana	12/4/08	1	24	5-9	.556	3-6	.500	2-2	1.000	0	3	3	1.5	1	0	1	3	0	1	15
WILBERFORCE	12/6/08		25	2-4	.500	2-4	.500	0-0	.000	0	0	0	1.3	4	0	2	1	0	0	6
URBANA	12/13/08		24	3-7	.429	1-3	.333	0-0	.000	1	2	3	1.5	0	0	0	1	0	0	7
at Madonna	12/16/08	1	19	0-6	.000	0-5	.000	0-0	.000	0	1	1	1.4	2	0	3	2	0	0	0
vs Saint Francis (III.)	12/19/08		21	2-6	.333	1-1	1.000	0-0	.000	0	5	5	1.8	2	0	1	1	0	0	5
vs Brewton-Parker	12/20/08	*	29	3-8	.375	1-3	.333	0-0	.000	1	1	2	1.8	1	0	1	2	0	0	7
SAINT FRANCIS (IND.)	12/30/08	*	30	5-14	.357	2-7	.286	0-0	.000	1	6	7	2.3	0	0	1	1	0	2	12
RIO GRANDE	1/3/09	*	33	3-10	.300	2-6	.333	2-2	1.000	0	4	4	2.4	2	0	2	1	0	1	10
OHIO DOMINICAN	1/6/09		35	5-13	.385	4-9	.444	0-0	.000	0	3	3	2.4	2	0	5	3	0	1	14
WALSH	1/10/09	1.	27	4-10	.400	2-7	.286	0-0	.000	0	1	1	2.3	1	0	3	1	0	2	10
at Mount Vernon Nazarene	1/13/09	1	27	6-13	.462	2-8	.250	0-0	.000	1	5	6	2.6	2	0	5	5	0	1	14
at Malone	1/17/09		27	4-9	444	3-8	.375	0-0	.000	0	0	0	2.4	2	0	4	3	0	1	11
at Northwestern Ohio	1/20/09	*	25	2-6	.333	2-5	.400	0-0	.000	0	4	4	2.5	1	0	4	2	0	1	6
DAEMEN	1/24/09		21	3-8	.375	2-3	.667	0-1	.000	1	0	1	2.4	1	0	0	1	0	1	8
MOUNT VERNON NAZAR	1/29/09	1	27	3-6	.500	0-2	.000	0-0	.000	0	0	0	2.3	4	0	3	1	0	2	6
SHAWNEE STATE	1/31/09	*	33	6-12	.500	4-9	.444	0-0	.000	0	0	0	2.2	1	0	2	3	0	0	16
at Wilberforce	2/3/09	*	26	5-10	.500	2-6	.333	0-0	.000	1	1	2	2.2	0	0	1	2	2	4	12
at Notre Dame	2/7/09	+	27	10-17	.588	2-7	.286	0-1	.000	2	1	3	2.2	1	0	0	0	0	2	22
CARLOW	2/13/09	*	18	6-8	.750	3-5	.600	2-2	1.000	0	0	0	2.1	1	0	3	1	0	0	17
POINT PARK	2/14/09		32	1-7	.143	0-4	.000	0-0	.000	1	2	3	2.2	1	0	1	2	0	1	2
at Ursuline	2/17/09		29	1-8	.125	1-5	.200	0-0	.000	0	1	1	2.1	2	0	2	2	0	2	3
at Houghton	2/20/09	•	30	0-6	.000	0-3	.000	0-0	.000	1	1	2	2.1	1	0	7	3	0	2	0
at Roberts Wesleyan	2/21/09	1.1	29	7-13	.538	3-5	.600	0-0	.000	0	2	2	2.1	1	0	6	3	0	3	17
at Shawnee State	2/28/09	+	22	0-6	.000	0-4	.000	1-2	.500	1	4	5	2.2	2	0	1	3	0	0	1
Totals	-	29	757	100-254	.394	48-143	.336	13-16	.813	12	52	64	2.2	44	0	67	54	3	33	261

Games played: 29 Minutes/game: 26.1 Points/game: 9.0 FG Pct: 39.4 3FG Pct: 33.6 FT Pct: 81.3

\*\*\*\*\*\*\*\*\*\*\*\*\*\*\*\*\*

\*\*\*\*\*

Rebounds/game: 2.2 Assists/game: 2.3 Turnovers/game: 1.9 Assist/turnover ratio: 1.2 Steals/game: 1.1 Blocks/game: 0.1

### #12 Siemon, Aubrey

				Tota	n - 1	3-Point	ers	Free th	rows		Rebou	Inds								
Opponent	Date	gs	min	fg-fga	pct	3fg-fga	pct	ft-fta	pct	off	def	tot	avg	pf	a	t/o	blk	stl	pts	avg
POINT PARK	11/14/08	*	32	5-10	.500	0-0	.000	2-2	1.000	5	10	15	15.0	1	0	0	6	1	2	12
MALONE	11/15/08	*	24	7-8	.875	0-0	.000	1-1	1.000	2	4	6	10.5	1	0	1	0	0	0	15
TAYLOR	11/18/08		21	2-6	.333	0-0	.000	0-0	.000	1	0	1	7.3	3	0	0	2	1	0	4
at Shawnee State	11/25/08	*	24	3-6	.500	0-0	.000	4-4	1.000	1	8	9	7.8	3	0	1	1	2	0	10
at Central State	12/2/08	*	34	7-12	.583	0-0	.000	1-2	.500	5	6	11	8.4	2	0	0	2	1	0	15
at Urbana	12/4/08		30	4-5	.800	0-0	.000	2-2	1.000	2	7	9	8.5	2	0	0	4	0	4	10
WILBERFORCE	12/6/08	*	24	5-9	.556	0-0	.000	7-10	.700	2	7	9	8.6	2	0	1	0	2	1	17
URBANA	12/13/08		29	7-12	.583	0-0	.000	7-8	.875	5	4	9	8.6	1	0	0	2	2	0	21
at Madonna	12/16/08	*	27	5-8	.625	0-0	.000	0-0	.000	3	7	10	8.8	2	0	2	1	2	3	10
vs Saint Francis (III.)	12/19/08	*	31	7-11	636	0-0	.000	4-6	.667	0	6	6	8.5	3	0	2	3	1	1	18
vs Brewton-Parker	12/20/08		24	3-6	.500	0-0	.000	0-0	.000	2	4	6	8.3	4	0	1	2	0	0	6
SAINT FRANCIS (IND.)	12/30/08	*	31	5-8	.625	0-0	.000	1-1	1.000	3	3	6	8.1	1	0	0	3	2	2	11
RIO GRANDE	1/3/09	*	34	2-6	.333	0-0	.000	2-2	1.000	3	8	11	8.3	3	0	1	3	2	1	6
OHIO DOMINICAN	1/6/09		34	2-7	.286	0-0	.000	1-2	.500	1	5	6	8.1	2	0	1	3	2	1	5
WALSH	1/10/09	*	30	1-4	.250	0-0	.000	2-8	.250	5	5	10	8.3	3	0	1	1	4	1	4
at Mount Vernon Nazarene	1/13/09	*	30	4-8	.500	0-0	.000	4-5	.800	2	7	9	8.3	2	0	1	6	3	0	12
at Malone	1/17/09		26	4-6	.667	0-0	.000	0-0	.000	3	2	5	8.1	3	0	0	2	0	0	8
at Northwestern Ohio	1/20/09		23	6-8	.750	0-0	.000	2-2	1.000	4	10	14	8.4	2	0	0	1	2	0	14
DAEMEN	1/24/09		31	4-11	.364	0-0	.000	0-0	.000	3	10	13	8.7	1	0	0	2	0	2	8
MOUNT VERNON NAZAR	1/29/09		32	5-8	.625	0-0	.000	1-1	1.000	7	7	14	9.0	1	0	0	3	1	2	11
SHAWNEE STATE	1/31/09	*	34	4-9	.444	0-0	.000	7-8	.875	7	6	13	9.1	0	0	1	2	2	1	15
at Wilberforce	2/3/09	*	17	5-7	.714	0-0	.000	4-4	1.000	4	3	7	9.0	5	1	1	1	1	2	14
at Notre Dame	2/7/09		19	4-5	.800	0-0	.000	7-7	1.000	3	7	10	9.1	3	0	1	1	2	0	15
CARLOW	2/13/09		18	3-8	.375	0-0	.000	4-5	,800	6	5	11	9.2	0	0	1	1	2	0	10
POINT PARK	2/14/09	18	28	3-7	.429	0-0	.000	14-15	.933	. 6	11	17	9.5	4	0	0	3	2	2	20
at Ursuline	2/17/09		26	6-8	.750	0-0	.000	6-6	1.000	* 3	10	13	9.6	2	0	2	1	2	0	18
at Houghton	2/20/09		33	4-7	.571	0-0	.000	2-5	.400	3	6	9	9,6	2	0	0	3	0	0	10
at Roberts Wesleyan	2/21/09	*	29	2-4	.500	0-0	.000	4-4	1.000	3	9	12	9.7	3	0	2	2	2	1	8
at Shawnee State	2/28/09	*	33	1-7	.143	0-0	.000	5-6	.833	2	10	12	9.8	2	0	0	1	2	2	7
Totals		29	808	120-221	.543	0-0	.000	94-116	.810	96	187	283	9.8	63	1	20	62	43	28	334

Games played: 29 Minutes/game: 27.9 Points/game: 11.5 FG Pct: 54.3 FT Pct: 81.0 Rebounds/game: 9.8 Assists/game: 0.7 Turnovers/game: 2.1 Assist/lurnover ratio: 0.3 Steals/game: 1.0 Blocks/game: 1.5 è

.

.....

............

### #13 Smith, Jenna

				Tota	al	3-Point	ers	Free th	rows		Rebou	inds	- 1							
Opponent	Date	gs	min	fg-fga	pct	3fg-fga	pct	ft-fta	pct	off	def	tot	avg	pf	а	t/o	blk	stl	pts	avg
POINT PARK	11/14/08	*	18	4-6	.667	0-0	.000	4-8	.500	4	5	9	9.0	4	0	0	1	0	1	12
MALONE	11/15/08	*	19	3-8	.375	0-0	.000	0-0	.000	3	4	7	8.0	2	0	0	2	0	0	6
TAYLOR	11/18/08	*	25	2-6	.333	0-0	,000	1-2	.500	3	7	10	8.7	2	0	1	1	3	0	5
at Shawnee State	11/25/08	*	24	5-9	.556	0-0	.000	0-1	.000	3	0	3	7.3	0	0	3	1	0	0	10
at Central State	12/2/08	*	20	1-7	.143	0-0	.000	1-2	.500	3	0	3	6.4	1	0	0	1	0	0	3
at Urbana	12/4/08	*	17	2-7	.286	0-0	.000	0-0	.000	2	2	4	6.0	2	0	1	1	1	0	4
WILBERFORCE	12/6/08	*	17	3-6	.500	0-0	.000	5-9	.556	3	4	7	6.1	3	0	2	2	0	0	11
URBANA	12/13/08	*	18	7-7	1.000	0-0	.000	0-0	.000	0	5	5	6,0	4	0	0	0	0	0	14
at Madonna	12/16/08	*	25	7-10	.700	0-0	.000	3-4	.750	2	5	7	6,1	0	0	0	1	1	1	17
vs Saint Francis (III.)	12/19/08	*	21	9-9	1.000	0-0	.000	2-4	.500	3	7	10	6.5	2	0	1	2	0	0	20
vs Brewton-Parker	12/20/08	*	27	5-10	.500	0-0	.000	1-2	.500	2	6	8	6.6	3	0	0	6	1	0	11
SAINT FRANCIS (IND.)	12/30/08		25	3-12	.250	0-0	.000	0-0	.000	1	4	5	6.5	2	0	2	0	3	1	6
RIO GRANDE	1/3/09		21	5-13	.385	0-0	.000	3-3	1.000	0	3	3	6.2	3	0	2	0	0	0	13
OHIO DOMINICAN	1/6/09		27	2-7	.286	0-0	.000	4-4	1.000	1	6	7	6.3	4	0	0	0	4	0	8
WALSH	1/10/09		31	6-12	.500	0-0	.000	2-4	.500	5	3	8	6.4	3	0	0	3	0	0	14
at Mount Vernon Nazarene	1/13/09		25	0-6	.000	0-0	.000	0-0	.000	3	3	6	6.4	0	0	0	0	2	1	0
at Malone	1/17/09		19	2-3	.667	0-0	.000	0-2	.000	1	1	2	6.1	3	0	1	0	1	0	4
at Northwestern Ohio	1/20/09		18	3-10	.300	0-0	.000	1-2	.500	4	2	6	6.1	4	0	0	2	1	0	7
DAEMEN	1/24/09		21	6-9	.667	0-0	.000	3-5	.600	0	1	1	5.8	1	0	1	4	2	0	15
MOUNT VERNON NAZAR	1/29/09		29	7-11	.636	0-0	.000	1-2	.500	0	3	3	5.7	1	0	0	1	1	2	15
SHAWNEE STATE	1/31/09		27	1-5	.200	0-0	.000	3-4	.750	2	1	3	5.6	4	0	1	3	0	1	5
at Wilberforce	2/3/09	*	19	3-9	.333	0-0	.000	1-2	.500	5	5	10	5.8	3	0	1	2	2	1	7
at Notre Dame	2/7/09		22	1-4	.250	0-0	.000	0-0	.000	2	5	7	5.8	2	0	0	1	1	1	2
CARLOW	2/13/09	*	18	6-11	.545	0-0	.000	0-0	.000	3	5	8	5.9	3	0	0	0	1	0	12
POINT PARK	2/14/09		15	2-6	.333	0-0	.000	1-2	.500	1	4	5	5.9	4	0	0	1	2	0	5
at Ursuline	2/17/09		14	3-5	.600	0-0	.000	2-2	1.000	0	1	1	5.7	5	1	0	0	2	0	8
at Houghton	2/20/09		22	3-5	.600	0-0	.000	1-2	.500	0	5	5	5.7	2	0	0	2	0	0	7
at Roberts Wesleyan	2/21/09	1	23	5-11	.455	0-0	.000	2-3	.667	3	4	7	5.7	1	0	1	1	1	0	12
at Shawnee State	2/28/09	*	22	0-4	.000	0-0	.000	1-2	.500	2	1	3	5.6	4	0	1	5	0	0	1
Totals		28	629	106-228	.465	0-0	.000	42-71	.592	61	102	163	5.6	72	1	18	43	29	9	254

Games played: 29 Minutes/game: 21.7 Points/game: 8.8 FG Pct: 46.5 FT Pct: 59.2

Rebounds/game: 5.6 Assists/game: 0.6 Turnovers/game: 1.5 Assist/turnover ratio: 0.4 Steals/game: 0.3 Blocks/game: 1.0

### #15 Lemon, Alison

				Total	Í	3-Poin	ters	Free th	rows		Rebou	nds	- 1							
Opponent	Date	gs	min	fg-fga	pct	3fg-fga	pct	ft-fta	pct	off	def	tot	avg	pf	a	t/o	bik	sti	pts	avo
POINT PARK	11/14/08	*	33	8-16	.500	5-7	.714	6-8	.750	3	2	5	5.0	1	0	3	5	0	3	27
MALONE	11/15/08		18	2-11	.182	0-2	.000	5-5	1.000	2	1	3	4.0	3	0	1	2	0	0	9
TAYLOR	11/18/08	1.5	34	8-14	.571	2-3	.667	2-4	.500	2	8	10	6.0	1	0	7	7	0	4	20
at Shawnee State	11/25/08	*	29	6-14	.429	1-4	.250	1-4	.250	2	2	4	5.5	5	1	4	4	1	1	14
at Central State	12/2/08	*	30	0-5	.000	0-3	.000	3-4	.750	0	3	3	5.0	5	1	2	5	1	3	3
at Urbana	12/4/08	- ÷.	26	4-8	.500	3-6	.500	1-2	.500	2	3	5	5.0	1	0	2	3	1	0	12
WILBERFORCE	12/6/08	4	28	6-8	.750	1-1	1.000	3-4	.750	1	8	9	5.6	1	0	5	4	0	1	16
URBANA	12/13/08		22	2-8	.250	0-2	.000	1-1	1.000	0	7	7	5.8	3	0	8	3	0	3	5
at Madonna	12/16/08	1.81	29	6-13	,462	5-8	.625	1-2	.500	0	3	3	5.4	1	0	8	3	1	1	18
vs Saint Francis (III.)	12/19/08	*	27	1-11	.091	1-4	.250	2-3	.667	3	1	4	5.3	1	0	9	4	0	2	5
vs Brewton-Parker	12/20/08		26	6-9	.667	0-0	.000	5-6	.833	0	4	4	5.2	3	0	5	4	2	6	17
SAINT FRANCIS (IND.)	12/30/08	×.,	34	9-18	.500	3-5	.600	5-6	.833	1	6	7	5.3	2	0	4	4	0	7	26
RIO GRANDE	1/3/09	٠	34	7-14	.500	4-7	.571	0-0	.000	1	1	2	5.1	3	0	6	5	0	3	18
OHIO DOMINICAN	1/6/09	*	28	5-11	.455	3-3	1.000	1-2	.500	0	4	4	5.0	4	0	2	5	0	3	14
WALSH	1/10/09	*	36	7-15	.467	2-4	.500	2-3	.667	3	7	10	5.3	4	0	6	3	0	3	18
at Mount Vernon Nazarene	1/13/09	*	33	8-12	.667	4-5	.800	3-4	.750	4	4	8	5.5	2	0	5	2	2	1	23
at Malone	1/17/09		33	7-17	.412	6-10	.600	2-2	1.000	2	4	6	5.5	3	0	5	4	2	0	22
at Northwestern Ohio	1/20/09	*	32	6-16	.375	5-8	.625	2-3	.667	1	1	2	5.3	0	0	6	5	1	1	19
DAEMEN	1/24/09	*	32	3-8	.375	1-2	.500	4-6	.667	3	1	4	5.3	2	0	7	0	0	3	11
MOUNT VERNON NAZAR	1/29/09	٠.	34	9-15	.600	2-6	.333	1-2	.500	2	2	4	5.2	3	0	5	9	0	2	21
SHAWNEE STATE	1/31/09	*	26	6-14	.429	2-5	.400	2-3	.667	6	3	9	5.4	5	1	3	6	0	1	16
at Wilberforce	2/3/09	۰.	29	7-14	.500	3-4	.750	1-1	1.000	1	2	3	5.3	2	0	2	3	0	1	18
at Notre Dame	2/7/09	٠	24	6-16	.375	1-6	.167	0-0	.000	5	2	7	5.3	2	0	7	1	0	3	13
CARLOW	2/13/09		17	4-11	.364	2-3	.667	1-1	1.000	1	5	6	5.4	1	0	3	1	1	0	11
POINT PARK	2/14/09		34	4-16	.250	2-7	.286	6-12	.500	- 3	5	8	5.5	2	0	5	7	0	6	16
at Ursuline	2/17/09		33	5-10	.500	3-6	.500	2-2	1.000	*3	3	6	5.5	2	0	4	2	0	1	15
at Houghton	2/20/09	*	27	7-11	.636	3-5	.600	5-9	.556	2	4	6	5.5	4	0	5	4	0	5	22
at Roberts Wesleyan	2/21/09		26	3-10	.300	2-6	.333	0-0	.000	2	4	6	5.5	3	0	4	1	0	6	8
at Shawnee State	2/28/09	*	23	5-9	.556	2-4	.500	0-0	.000	1	1	2	5.4	5	1	1	6	1	1	12
Totals		29	837	157-354	.444	68-136	.500	67-99	.677	56	101	157	5.4	74	4	134	112	13	71	449

Games played: 29 Minutes/game: 28.9 Points/game: 15.5 FG Pct: 44.4 3FG Pct: 50.0 FT Pct: 67.7 Rebounds/game: 5.4 Assists/game: 4.6 Turnovers/game: 3.9 Assist/turnover ratio: 1.2 Steals/game: 2.4 Blocks/game: 0.4 -

2

\*\*\*\*\*\*\*\*\*\*\*

............

### #20 Condon, Lacie

				Tot	al	3-Poin	ters	Free th	rows		Rebou	nds	- 1							
Opponent	Date	gs	min	fg-fga	pct	3fg-fga	pct	ft-fta	pct	off	def	tot	avg	pf	а	Vo	blk	stl	pts	avg
MALONE	11/15/08		4	3-3	1.000	1-1	1.000	0-0	.000	0	2	2	2.0	0	0	1	0	0	1	7
URBANA	12/13/08		11	2-6	.333	0-0	.000	0-2	.000	2	0	2	2.0	2	0	1	0	0	2	4
at Madonna	12/16/08		12	1-2	.500	0-1	.000	0-0	.000	0	2	2	2.0	2	0	2	1	0	2	2
vs Saint Francis (III.)	12/19/08		10	1-1	1.000	0-0	.000	0-0	.000	0	2	2	2.0	0	0	1	5	0	2	2
vs Brewton-Parker	12/20/08		8	0-2	.000	0-0	.000	2-2	1.000	0	0	0	1.6	3	0	1	2	0	1	- 2
SAINT FRANCIS (IND.)	12/30/08		5	0-2	.000	0-0	.000	0-0	.000	1	0	1	1.5	1	0	1	1	0	3	C
RIO GRANDE	1/3/09		3	0-1	.000	0-0	.000	0-0	.000	0	0	0	1.3	0	0	0	0	0	1	C
OHIO DOMINICAN	1/6/09		10	1-3	.333	0-1	.000	0-1	.000	0	0	0	1.1	0	0	1	0	0	1	2
WALSH	1/10/09		2	0-2	.000	0-0	.000	0-0	.000	0	0	0	1.0	0	0	0	0	0	1	C
at Malone	1/17/09		3	0-0	.000	0-0	.000	0-0	.000	0	1	1	1.0	0	0	1	2	0	0	0
at Northwestern Ohio	1/20/09		5	0-1	.000	0-0	.000	0-0	.000	0	0	0	0.9	1	0	1	1	0	0	0
DAEMEN	1/24/09		2	0-0	.000	0-0	.000	2-4	.500	0	1	1	0.9	0	0	0	0	0	0	2
MOUNT VERNON NAZAR	1/29/09		2	1-1	1.000	0-0	.000	0-0	.000	0	0	0	0.8	0	0	0	1	0	0	2
at Wilberforce	2/3/09		4	2-2	1.000	0-0	.000	2-2	1.000	0	0	0	0.8	0	0	0	0	0	0	6
at Notre Dame	2/7/09		6	0-1	.000	0-0	.000	1-2	.500	0	1	1	0.8	1	0	3	0	0	0	1
CARLOW	2/13/09		16	1-7	.143	0-3	.000	0-0	.000	0	1	1	0.8	1	0	0	2	0	1	2
POINT PARK	2/14/09		0	0-0	.000	0-0	.000	0-0	.000	0	0	0	0.8	0	0	0	0	0	0	C
at Ursuline	2/17/09		3	1-2	.500	1-2	.500	0-0	.000	0	0	0	0.7	0	0	0	0	0	1	3
at Houghton	2/20/09		3	0-0	.000	0-0	.000	0-1	.000	0	0	0	0.7	0	0	1	1	0	0	0
at Roberts Wesleyan	2/21/09		3	0-0	.000	0-0	.000	0-0	.000	0	1	1	0.7	0	0	0	1	0	0	0
Totals		0	112	13-36	.361	2-8	.250	7-14	.500	3	11	14	0.7	11	0	14	17	0	16	35

Minutes/game: 5.6 Points/game: 1.8 FG Pct: 36.1 3FG Pct: 25.0 FT Pct: 50.0

Games played: 20

Rebounds/game: 0.7 Assists/game: 0.7 Turnovers/game: 0,9 Assist/turnover ratio: 0.8 Steals/game: 0.8

### #21 Miller, Lydia

				Tota	1 I	3-Poin	ters	Free th	rows		Rebou	nds	1							
Opponent	Date	gs	min	fg-fga	pct	3fg-fga	pct	ft-fta	pct	off	def	tot	avg	pf	a	t/o	blk	sti	pts	avg
POINT PARK	11/14/08	*	25	1-6	.167	0-3	.000	6-6	1.000	0	0	0	0.0	1	0	2	2	0	0	8
MALONE	11/15/08	*	22	3-6	.500	2-4	.500	2-2	1.000	0	1	1	0.5	0	0	1	0	0	1	10
TAYLOR	11/18/08	*	25	3-9	.333	2-5	.400	0-0	.000	1	2	3	1.3	0	0	1	2	0	0	8
at Shawnee State	11/25/08	*	24	1-11	.091	0-1	.000	0-0	.000	1	2	3	1.8	3	0	0	3	0	1	2
at Central State	12/2/08		20	7-15	.467	1-3	.333	0-0	.000	1	1	2	1.8	2	0	3	3	0	0	15
at Urbana	12/4/08	*	21	3-8	.375	1-1	1.000	2-2	1.000	0	2	2	1.8	1	0	3	3	0	1	9
WILBERFORCE	12/6/08		25	4-8	.500	1-2	.500	0-0	.000	0	3	3	2.0	1	0	5	3	0	0	9
URBANA	12/13/08	٠	26	2-6	.333	0-2	.000	3-5	.600	0	4	4	2.3	1	0	4	4	0	1	7
at Madonna	12/16/08	*	21	6-8	.750	3-4	.750	0-0	.000	1	1	2	2.2	2	0	4	0	0	0	15
vs Saint Francis (III.)	12/19/08	*	25	2-6	.333	0-1	.000	0-0	.000	0	4	4	2.4	2	0	1	5	0	1	4
vs Brewton-Parker	12/20/08	*	28	2-6	.333	0-3	.000	2-2	1.000	0	2	2	2.4	3	0	1	2	0	0	6
SAINT FRANCIS (IND.)	12/30/08		22	1-3	.333	1-1	1.000	2-4	.500	2	3	5	2.6	2	0	4	0	0	0	5
RIO GRANDE	1/3/09	*	34	4-8	.500	3-5	.600	7-8	.875	0	5	5	2.8	2	0	5	4	0	1	18
OHIO DOMINICAN	1/6/09	*	35	4-7	.571	2-2	1.000	2-3	.667	1	4	5	2.9	1	0	3	2	0	0	12
WALSH	1/10/09	*	29	5-14	.357	1-5	.200	0-0	.000	0	4	4	3.0	2	0	6	5	0	0	11
at Mount Vernon Nazarene	1/13/09	*	33	4-9	.444	1-3	.333	0-1	.000	1	2	3	3.0	2	0	6	2	0	2	9
at Malone	1/17/09	*	30	4-9	.444	2-4	.500	0-0	.000	0	1	1	2.9	0	0	7	2	0	2	10
at Northwestern Ohio	1/20/09	*	21	4-7	.571	1-2	.500	0-0	.000	2	2	4	2.9	2	0	8	7	0	0	9
DAEMEN	1/24/09	*	27	4-8	.500	2-4	.500	7-8	.875	0	3	3	2.9	2	0	4	2	0	1	17
MOUNT VERNON NAZAR	1/29/09	*	28	1-7	.143	0-3	.000	1-2	.500	0	4	4	3.0	2	0	3	4	0	0	3
SHAWNEE STATE	1/31/09		22	3-9	.333	3-5	.600	0-0	.000	3	5	8	3.2	3	0	5	3	0	1	9
at Wilberforce	2/3/09		23	1-8	.125	0-2	.000	2-4	.500	1	4	5	3.3	0	0	1	0	0	0	4
at Notre Dame	2/7/09		24	1-9	.111	1-2	.500	0-0	.000	2	3	5	3.4	1	0	3	2	1	1	3
CARLOW	2/13/09	*	18	4-8	.500	2-2	1.000	0-0	.000	1	4	5	3.5	0	0	4	1	0	0	10
POINT PARK	2/14/09		23	4-10	.400	1-3	.333	1-2	.500	. 0	0	0	3.3	2	0	0	0	0	0	10
at Ursuline	2/17/09	*	18	2-6	.333	0-3	.000	0-0	.000	10	2	2	3.3	1	0	0	2	0	0	4
at Houghton	2/20/09	*	29	4-10	.400	3-4	.750	2-2	1.000	1	3	4	3.3	0	0	2	2	0	3	13
at Roberts Wesleyan	2/21/09	*	21	3-9	.333	2-4	.500	0-0	.000	0	2	2	3.3	1	0	2	1	0	0	8
at Shawnee State	2/28/09	*	18	0-4	.000	0-1	.000	0-0	.000	0	2	2	3.2	0	0	0	2	0	0	0
Totals		27	717	87-234	.372	35-84	.417	39-51	.765	18	75	93	3.2	39	0	88	68	1	16	248

Games played: 29 Minutes/game: 24.7 Points/game: 8.6 FG Pct: 37.2 3FG Pct: 41.7 FT Pct: 76.5 Rebounds/game: 3.2 Assists/game: 3.0 Turnovers/game: 2.3 Assist/turnover ratio: 1.3 Steals/game: 0.6 Blocks/game: 0.0

................. ..... G

### #33 Mauch, Caitlyn

				Tota	0 1	3-Poin	ters	Free th	rows		Rebou	inds	- I							
Opponent	Date	gs	min	fg-fga	pct	3fg-fga	pct	ft-fta	pct	off	def	tot	avg	pf	a	t/o	blk	stl	pts	avg
POINT PARK	11/14/08	-	18	1-7	.143	0-1	.000	1-1	1.000	1	3	4	4.0	4	0	4	1	0	1	3
MALONE	11/15/08		21	4-9	.444	1-1	1.000	1-2	.500	2	3	5	4.5	3	0	1	2	0	0	10
TAYLOR	11/18/08		24	2-7	,286	1-2	.500	0-0	.000	2	2	4	4.3	3	0	1	2	0	1	5
at Shawnee State	11/25/08		16	2-5	.400	1-1	1.000	1-2	.500	2	4	6	4.8	2	0	0	5	2	0	6
at Central State	12/2/08		24	5-8	.625	1-1	1.000	0-2	.000	5	1	6	5.0	1	0	2	2	0	0	11
at Urbana	12/4/08		19	3-6	.500	0-0	.000	0-0	.000	1	2	3	4.7	3	0	1	5	2	0	6
WILBERFORCE	12/6/08		24	4-9	.444	1-4	.250	1-1	1.000	4	8	12	5.7	2	0	2	3	0	2	10
URBANA	12/13/08		18	2-6	.333	0-3	.000	0-0	.000	3	4	7	5.9	1	0	3	4	0	0	4
at Madonna	12/16/08		14	4-7	.571	0-1	.000	0-0	.000	3	3	6	5.9	3	0	0	3	0	0	8
vs Saint Francis (III.)	12/19/08		12	0-4	.000	0-1	.000	0-0	.000	0	0	0	5.3	3	0	1	1	1	0	0
vs Brewton-Parker	12/20/08		16	1-6	.167	0-3	.000	2-2	1.000	0	1	1	4.9	2	0	0	2	0	0	4
SAINT FRANCIS (IND.)	12/30/08		20	2-4	.500	1-2	.500	1-2	.500	3	0	3	4.8	2	0	2	1	0	0	6
RIO GRANDE	1/3/09		6	0-0	.000	0-0	.000	0-1	.000	1	0	1	4.5	1	0	1	0	0	0	0
WALSH	1/10/09		14	3-4	.750	1-2	.500	0-0	.000	0	3	3	4,4	1	0	1	2	0	1	7
at Mount Vernon Nazarene	1/13/09		18	4-7	.571	0-0	.000	1-1	1.000	3	0	3	4.3	0	0	0	0	0	1	9
at Malone	1/17/09		20	4-5	.800	0-0	.000	0-0	.000	3	2	5	4.3	3	0	0	0	0	0	8
at Northwestern Ohio	1/20/09		24	2-10	.200	0-1	.000	0-0	.000	2	4	6	4.4	1	0	0	1	0	2	4
DAEMEN	1/24/09		14	3-8	.375	2-3	.667	0-0	.000	1	1	2	4.3	3	0	2	3	0	0	8
MOUNT VERNON NAZAR	1/29/09		13	0-5	.000	0-0	.000	0-0	.000	0	1	1	4.1	2	0	1	1	0	1	0
SHAWNEE STATE	1/31/09		16	3-5	.600	1-2	.500	0-0	,000	0	2	2	4.0	2	0	1	1	0	0	7
at Wilberforce	2/3/09		20	2-4	.500	1-1	1.000	3-4	.750	0	9	9	4.2	1	0	2	4	1	0	8
at Notre Dame	2/7/09		20	6-11	.545	1-3	.333	2-3	.667	2	6	8	4.4	3	0	1	1	0	1	15
CARLOW	2/13/09		19	5-8	.625	0-0	.000	2-4	.500	2	5	7	4.5	1	0	2	3	1	1	12
POINT PARK	2/14/09		19	4-7	.571	0-0	.000	2-2	1.000	2	3	5	4.5	4	0	1	1	0	2	10
at Ursuline	2/17/09		19	4-7	.571	0-0	.000	0-0	.000	1	4	5	4.6	0	0	0	5	1	1	8
at Houghton	2/20/09		11	1-2	.500	0-1	.000	0-0	.000	0	0	0	4.4	0	0	0	2	0	1	2
at Roberts Wesleyan	2/21/09		16	4-8	.500	0-1	.000	0-0	.000	2	1	3	4.3	0	0	1	3	0	2	8
at Shawnee State	2/28/09		18	3-8	.375	1-2	.500	1-1	1.000	2	0	2	4.3	5	1	1	2	0	1	8
Totals		0	493	78-177	.441	13-36	.361	18-28	.643	47	72	119	4.3	56	1	31	60	8	18	187

Games played: 28 Minutes/game: 17.6 Points/game: 6.7 FG Pct: 44.1 3FG Pct: 36.1 FT Pct: 64.3

56666666666666666666666666666666

......

......

Rebounds/game: 4.3 Assists/game: 1.1 Turnovers/game: 2.1 Assist/turnover ratio: 0.5 Steals/game: 0.6 Blocks/game: 0.3

### #34 Utz, Julie

			Tot	ai	3-Point	ers	Free th	rows		Rebou	nds	- 11							
Opponent	Date gs	min	fg-fga	pct	3fg-fga	pct	ft-fta	pct	off	def	tot	avg	pf	а	t/o	blk	stl	pts	avg
MALONE	11/15/08	9	1-1	1.000	0-0	.000	0-0	.000	0	0	0	0.0	1	0	0	0	0	0	2
at Shawnee State	11/25/08	2	0-0	.000	0-0	.000	0-0	.000	0	0	0	0.0	0	0	0	1	0	0	0
at Central State	12/2/08	3	0-0	.000	0-0	.000	0-0	.000	0	0	0	0.0	2	0	0	0	0	0	0
WILBERFORCE	12/6/08	5	1-1	1.000	0-0	.000	1-1	1.000	0	0	0	0.0	0	0	1	0	0	0	3
at Madonna	12/16/08	4	0-0	.000	0-0	.000	0-0	.000	0	0	0	0.0	1	0	0	0	0	0	0
vs Brewton-Parker	12/20/08	3	0-0	.000	0-0	.000	0-0	.000	0	0	0	0.0	0	0	0	0	0	0	0
SAINT FRANCIS (IND.)	12/30/08	2	0-0	.000	0-0	.000	0-0	.000	0	0	0	0.0	0	0	0	0	0	0	0
at Malone	1/17/09	1	0-0	.000	0-0	.000	0-0	.000	0	0	0	0.0	0	0	0	0	0	0	0
at Northwestern Ohio	1/20/09	2	0-0	.000	0-0	.000	0-0	.000	0	0	0	0.0	1	0	0	0	0	0	0
DAEMEN	1/24/09	1	0-0	.000	0-0	.000	0-0	.000	0	0	0	0.0	1	0	0	0	0	0	0
at Wilberforce	2/3/09	4	0-0	.000	0-0	.000	2-4	.500	0	1	1	0.1	0	0	0	0	0	1	2
at Notre Dame	2/7/09	5	0-0	.000	0-0	.000	0-0	.000	0	0	0	0.1	0	0	0	2	0	0	0
CARLOW	2/13/09	12	0-1	.000	0-1	.000	0-0	.000	0	0	0	0.1	3	0	0	0	0	0	0
at Ursuline	2/17/09	2	0-1	.000	0-1	.000	0-0	.000	0	0	0	0.1	0	0	0	0	0	0	0
at Roberts Wesleyan	2/21/09	3	0-0	.000	0-0	.000	0-0	.000	0	0	0	0.1	0	0	0	0	0	0	0
Totals	0	58	2-4	.500	0-2	.000	3-5	.600	0	1	1	0.1	9	0	1	3	0	1	7

Games played: 15 Minutes/game: 3.9 Points/game: 0.5 FG Pct: 50.0 3FG Pct: 0.0 FT Pct: 60.0 Rebounds/game: 0.1 Assists/game: 0.1 Turnovers/game: 0.2 Assist/turnover ratio: 0.3 Steals/game: 0.1

Ť

.......... ............ \*\*\*\*\*\*\*\*\*\*\*\*\*\*\*\*\*

### #52 Lee, Alisha

				Tota	al	3-Point	ers	Free th	rows		Rebou	nds	- 1							
Opponent	Date	gs	min	fg-fga	pct	3fg-fga	pct	ft-fta	pct	off	def	tot	avg	pf	а	t/o	blk	stl	pts	avg
POINT PARK	11/14/08		11	0-3	.000	0-0	.000	0-0	.000	1	1	2	2.0	4	0	0	1	0	0	0
MALONE	11/15/08		18	0-1	.000	0-0	.000	0-0	.000	0	2	2	2.0	2	0	2	1	0	0	0
TAYLOR	11/18/08		10	0-1	.000	0-0	.000	0-0	.000	0	1	1	1.7	0	0	1	0	0	2	0
at Shawnee State	11/25/08		15	0-1	.000	0-0	.000	0-0	.000	0	1	1	1.5	1	0	0	1	0	2	0
at Central State	12/2/08		11	0-1	.000	0-0	.000	0-0	.000	1	3	4	2.0	0	0	0	2	0	0	0
at Urbana	12/4/08		14	0-1	.000	0-0	.000	0-0	.000	0	1	1	1.8	3	0	2	0	0	0	0
WILBERFORCE	12/6/08		15	1-3	.333	0-0	.000	2-4	.500	1	1	2	1.9	2	0	0	0	0	0	4
URBANA	12/13/08		14	1-2	.500	0-0	.000	2-2	1.000	3	3	6	2.4	1	0	0	0	0	1	4
at Madonna	12/16/08		12	1-1	1.000	0-0	.000	2-4	.500	1	0	1	2.2	2	0	1	0	0	1	4
vs Saint Francis (III.)	12/19/08		14	1-2	.500	0-0	.000	0-2	.000	0	2	2	2.2	3	0	1	0	0	2	2
vs Brewton-Parker	12/20/08		13	0-1	.000	0-1	.000	0-0	.000	1	2	3	2.3	1	0	0	0	1	0	0
SAINT FRANCIS (IND.)	12/30/08		12	0-0	.000	0-0	.000	0-0	.000	0	0	0	2.1	3	0	0	0	0	0	0
RIO GRANDE	1/3/09		14	0-0	.000	0-0	.000	0-0	.000	0	1	1	2.0	2	0	0	0	0	0	0
OHIO DOMINICAN	1/6/09		13	1-1	1.000	0-0	.000	0-0	.000	1	2	3	2.1	0	0	1	0	0	1	2
WALSH	1/10/09		8	0-2	.000	0-0	.000	0-0	.000	1	0	1	2.0	0	0	0	1	0	0	0
at Mount Vernon Nazarene	1/13/09		7	0-0	.000	0-0	.000	1-2	.500	1	0	1	1.9	0	0	2	0	0	0	1
at Malone	1/17/09		9	1-1	1.000	0-0	.000	0-0	.000	1	1	2	1.9	2	0	0	1	0	0	2
at Northwestern Ohio	1/20/09		15	1-2	.500	0-0	.000	0-0	.000	1	8	9	2.3	3	0	1	3	0	0	2
DAEMEN	1/24/09		14	0-0	.000	0-0	.000	2-4	.500	3	5	8	2.6	1	0	3	1	0	0	2
MOUNT VERNON NAZAR	1/29/09		7	0-1	.000	0-0	.000	0-0	.000	1	0	1	2.6	0	0	0	1	0	0	0
SHAWNEE STATE	1/31/09		10	0-1	.000	0-0	.000	4-4	1.000	0	0	0	2.4	2	0	1	0	0	0	4
at Wilberforce	2/3/09		15	0-3	.000	0-0	.000	2-2	1.000	1	2	3	2.5	3	0	1	1	0	2	2
at Notre Dame	2/7/09		14	2-3	.667	0-0	.000	1-2	.500	0	5	5	2.6	5	1	2	2	0	0	5
CARLOW	2/13/09		22	0-2	.000	0-0	.000	4-4	1.000	4	6	10	2.9	4	0	3	2	2	0	4
POINT PARK	2/14/09		15	0-2	.000	0-0	.000	2-2	1.000	2	2	4	2.9	0	0	0	1	1	2	2
at Ursuline	2/17/09		17	0-1	.000	0-0	.000	0-0	.000	0	5	5	3.0	1	0	0	2	0	0	0
at Houghton	2/20/09		14	0-1	.000	0-0	.000	0-0	.000	1	0	1	2.9	2	0	1	0	0	0	0
at Roberts Wesleyan	2/21/09		16	1-3	.333	0-0	.000	1-1	1.000	2	0	2	2.9	2	0	1	2	0	1	3
at Shawnee State	2/28/09		17	2-3	.667	0-0	.000	0-2	.000	1	4	5	3.0	0	0	0	2	0	0	4
Totals		1	386	12-43	.279	0-1	.000	23-35	.657	28	58	86	3.0	49	1	23	24	4	14	47

Games played: 29 Minutes/game: 13.3 Points/game: 1.6 FG Pct: 27.9 3FG Pct: 0.0 FT Pct: 65.7

\*

.......

Rebounds/game: 3.0 Assists/game: 0.8 Turnovers/game: 0.8 Assist/turnover ratio: 1.0 Steals/game: 0.5 Blocks/game: 0.1



# Cedarville's Record When...

	Cedarville shoots at least 50% from the field
At Home	
Neutral Site	1-1 Opponent shoots at least 50% from the field1-0
Non-Conference Games	
American Mideast Conference Games	12-3 Opponent shoots <40% from the field
	Cedarville has higher FG%18-3
Leading at the half	
Tied at half	1-1
Game goes into overtime	0-0 Cedarville outrebounds opponent18-4
	Opponent outrebounds Cedarville2-4
Cedarville scores 90 or more points	
Cedarville scores 80-89 points	
Cedarville scores 70-79 points	
Cedarville scores 60-69 points	
Cedarville scores 50-59 points	0-3 On Fridays
Cedarville scores under 50 points	0-1 On Saturdays

# Cedarville's National Tournament Resume

Record: 21-8 National Ranking: #17 Strength of Schedule: 29 (out of 142) Scoring Offense per game: 74.52 (#20 in NAIA DII) Scoring Defense per game: 61.79 (#35 in NAIA DII) Scoring Margin: 12.724 (#12 in NAIA DII)

# **Cedarville's National Tournament History**

Appearances	
Tournament Record	
Sweet Sixteens	
Elite Eights	
Final Fours	
Championship Game Appearances	

# Lady Jackets 1,000 Point Club

	Points	Years
1. Brittany Smart	3.236	2003-07
2. Kari Flunker	2,275	
3. Kirsten Rossotti	2,229	
4. Vicki Butler	2,103	
5. Diane Rank	1,760	
6. Julie Nourse	1,706	
7. Melissa Hartman	1,678	
8. Julie Stauffer	1,656	
9. Amy Zehr	1,642	
10. Emily Delimpo	1,556	
11. Chris Friesen	1,441	
12. Karah Walton	1,331	
13. Amanda Porter	1,322	
14. Alison Lemon	1,183	
15. Cathy Bunton		1974-78
16. Kristi Beougher	1,063	
17. Val Whisler	1,057	1979-83
	A STREET	Alison Le



HERET

Brittany Smart



Alison Lemon



# Lady Jackets 500 Point Club

	Rebs	Years
1. Kirsten Rossotti	1,159	1998-2000, 01-03
2. Emily Delimpo	1,074	2002-06
3. Amy Zehr	1,049	1989-93
4. Diane Rank	951	1988-92
5. Brittany Smart	944	2003-07
6. Chris Friesen	919	1985-89
7. Julie Nourse	918	1997-2001
8. Christine Copeland	908	1991-95
Kristi Beougher	908	2003-07
10. Vicki Butler	884	1976-80
11. Amy Bathrick	847	1993-97
12. Molly Earley	798	2000-04
13. Heidi Peterson	782	1980-84
14. Kari Flunker	690	2001-05
15. Summer Bennington	676	1995-98
16. Becky Cave	587	1992-96
17. Peg Quigley	575	1980-84
18. Karen Headdings	521	1983-86
19. Mary Stockdale	520	2004-08



# **Individual Records**

Most Games Played Career: 142, Kari Flunker, 2001-05 142, Brittany Smart, 2003-07 Season: 38, six players

Most Points Scored Career: 3236, Brittany Smart, 2003-07 Season: 967, Brittany Smart, 2006-07 Game: 47, Brittany Smart vs. Northwestern (Iowa), 3/11/06

Highest Scoring Average Career: 22.8, Brittany Smart, 2003-07 Season: 28.4, Brittany Smart, 2006-07

Field Goal Attempts Career: 2250, Brittany Smart, 2003-07 Season: 669, Brittany Smart, 2006-07 Game: 36, Brittany Smart vs. Rio Grande, 1/20/07

### Field Goals Made

\*\*\*\*\*\*\*\*

Career: 1180, Brittany Smart, 2003-2007 Season: 333, Brittany Smart, 2006-07 Game: 17, Vicki Butler vs. Ohio Dominican, 2/9/79 17, Vicki Butler vs. Ashland, 2/24/79 17, Kirsten Rossotti vs. Morningside, 3/12/03 17, Brittany Smart vs. Northwestern (Iowa), 3/11/06 17, Brittany Smart vs. Mount Vernon Nazarene, 1/4/07

17, Brittany Smart vs. Rio Grande, 1/20/07

Field Goal Percentage

Career: .603, Lisa Campbell (207-343), 1982-84 Season: .602, Lisa Campbell (168-279), 1983-84 Game: 1.000, Cindy Cremeans (11-11) vs. Findlay, 1/23/96

3-Point Field Goal Attempts
Career: 738, Kari Flunker, 2004-05
Season: 213, Brittany Smart, 2006-07
Game: 18, Brittany Smart vs. Rio Grande, 1/20/07

3-Point Field Goals Made
Career: 338, Kari Flunker, 2001-05
Season: 99, Kari Flunker, 2003-04
Game: 8, Kari Flunker vs. Malone, 11/23/04
8, Brittany Smart vs. Rio Grande, 1/20/07

3-Point Field Goal Percentage Career: .458, Kari Flunker (338-738), 2001-05 Season: .503, Kari Flunker (99-197), 2003-04 Game: 1.000, Kari Flunker (5-5) vs. Malone, 2/19/05

### Free Throw Attempts

Career: 925, Kirsten Rossotti, 1998-2000, 01-03 Season: 284, Vicki Butler, 1979-80 Game: 20, Vicki Butler vs. Wooster, 1/19/80 20, Diane Rank vs. Tiffin, 2/27/92 Free Throws Made Career: 669, Kirsten Rossotti, 1998-2000, 01-03 Season: 219, Brittany Smart, 2006-07 Game: 19, Diane Rank vs. Tiffin, 2/27/92 Consecutive: 41, Brittany Smart, 2005-06

Free Throw Percentage Career: .837, Brittany Smart (631-754), 2003-07 Season: .874, Brittany Smart (166-190), 2005-06 Game: 1.000, Brittany Smart (16-16) vs. Taylor, 3/10/07

Most Rebounds

Career: 1159, Kirsten Rossotti, 1998-2000, 01-03 Season: 377, Amy Zehr, 1992-93 Game: 26, Amy Zehr vs. Urbana, 1/9/93

Highest Rebounding Average Career: 11.1, Lynn Strickland, 1986-88 Season: 14.2, Lynn Strickland, 1987-88

### Most Assists

- Career: 644, Kari Flunker, 2001-05
- Season: 178, Kari Flunker, 2003-04
- Game: 12, Diana Jones vs. Central State, 2/16/76
  - 12, Linda Smart vs. Grace, 12/10/83
  - 12, Linda Smart vs. Urbana, 2/14/84
  - 12, Cindy Cremeans vs. Wilberforce, 11/10/95
  - 12, Charity Cole vs. Baptist Bible, 11/14/98
  - 12, Brittany Smart vs. Trinity Christian, 11/11/05

Highest Assist Average Career: 5.0, Linda Smart, 1981-84 Season: 7.0, Linda Smart, 1983-84

Most Blocks Career: 172, Becky Cave, 1992-96 Season: 75, Heidi Peterson, 1981-82 Game: 8, Diane Rank vs. Bluffton, 2/17/90

Most Steals

- Career: 345, Brittany Smart, 2003-07
- Season: 134, Cindy Cremeans, 1995-96
- Game: 10, Cindy Cremeans vs. Tiffin, 2/1/96

40-point games

- 47 Brittany Smart vs. Northwestern (Iowa), 3/11/06
- 45 Brittany Smart vs. Rio Grande, 1/20/07
- 44 Brittany Smart vs. Mount Vernon Nazarene, 1/28/06
- 43 Brittany Smart vs. Ohio Dominican, 1/14/06
- 42 Brittany Smart vs. Mount Vernon Nazarene, 1/4/07
- 41 Amy Zehr vs. Earlham, 2/14/91
- 41 Jill Detwiler vs. Rio Grande, 1/30/96
- 41 Brittany Smart vs. Shawnee State, 12/11/04
- 41 Brittany Smart vs. Shawnee State, 2/3/07
- 40 Brittany Smart vs. Master's, 12/29/05



# **Team Records**

Most Points Scored Season: 3232, 2004-05 Game: 116 vs. Urbana, 2/18/83

Field Goal Attempts Season: 2556, 1995-96 Game: 100 vs. Wright State, 1/28/76

Field Goals Made Season: 1250, 2004-05 Game: 50 vs. Urbana, 2/18/83

Field Goal Percentage Season: .513 (741-1445), 1980-81 Game: .681 (47-69) vs. Kenyon, 2/7/91

3-Point Field Goal Attempts Season: 725, 2006-07 Game: 37 vs. Taylor, 3/10/07

3-Point Field Goals Made Season: 262, 2003-04 Game: 15 vs. Urbana, 2/7/06

3-Point Field Goal Percentage Season: .394 (220-559), 2004-05 Game: .857 (6-7) vs. Findlay, 1/16/90

Free Throw Attempts Season: 819, 2001-02 Game: 45 vs. Seton Hill, 12/14/99

Free Throws Made Season: 561, 2003-04 Game: 33 vs. Central State, 12/1/07

Free Throw Percentage Season: .775 (480-619), 2005-06 Game: 1.000 (18-18) vs. Taylor, 3/10/07

Most Rebounds Season: 1730, 2004-05 Game: 70 vs. Mount Carmel, 11/19/91 Rebounding Percentage Season: .576 (1730-1270), 2004-05

Most Assists Season: 724, 2004-05 Game: 37 vs. Kenyon, 2/7/91

Most Blocks Season: 119, 1993-94 Game: 9 vs. Bluffton, 2/17/90 9 vs. Mount Carmel, 11/19/91 9 vs. Bluffton, 12/7/93

Most Steals Season: 460, 2004-05 Game: 24 vs. Earlham, 2/14/91 24 vs. Shawnee State, 2/10/96



# **NAIA Honors**

NAIA Division II National Player of the Year 2006-07 Brittany Smart

NAIA Division II All-Americans 1992-93 Amy Zehr (1st Team) 2001-02 Kirsten Rossotti (2nd Team) 2002-03 Kirsten Rossotti (1st Team), Kari Flunker (2nd Team) 2003-04 Kari Flunker (1st Team) 2004-05 Kari Flunker (1st Team), Brittany Smart (1st Team) 2005-06 Brittany Smart (1st Team), Karah Walton (3rd Team) 2006-07 Brittany Smart (1st Team)

NAIA Emil S. Liston Award 2005-06 Kristi Beougher

### NAIA Scholar-Athletes

0

1988-89 Chris Friesen 1990-91 **Diane Rank** 1991-92 Diane Rank 1993-94 Shaundra Randolph 1994-95 Melissa Hartman, Shaundra Randolph 1995-96 Melissa Hartman 1997-98 Gillian Gombis 1998-99 Heather French, Gillian Gombis 1999-2000 Jennifer Jones 2002-03 Molly Earley, Julie Stauffer 2003-04 Molly Earley, Julie Stauffer Kristi Beougher 2005-06 2006-07 Kristi Beougher, Alisha Lee 2007-08 Alisha Lee

NAIA Division II National Tournament Hustle Award 2004 Kari Flunker 2005 Brittany Smart

NAIA Division II National All-Tournament Team 2004 Kari Flunker (1st Team), Brittany Smart (2nd Team) 2005 Kari Flunker (1st Team), Brittany Smart (1st Team),

Emily Delimpo (2nd Team) 2006 Brittany Smart (1st Team)

2007 Brittany Smart (1st Team)

NATIONAL ASSOCIATION OF INTERCOLLEGIATE ATHLETICS

ICKET



# Mauch: tragedy turned to praise

by Ryan Mosher 1/28/2009

CEDARVILLE, Ohio - Cedarville women's basketball sophomore Caitlyn Mauch should not be playing for the Lady Jackets. In fact, she shouldn't even be alive. Two days after the Alter High School star turned 19 her world was turned upside down. During the spring semester of Mauch's freshman year at Thomas More College in Kentucky she suffered a head injury that cracked her skull in two places.



ė.

.

-

"We were in Sumo wrestling costumes and I fell backwards and hit my head on concrete," she said. Mauch spent eight days in a hospital bed while her brain bled from four of its lobes.

"My friends said it sounded like a shotgun, or even a bowling ball hitting the floor," Caitlyn says as she recalls her accident. She lost her sense of smell, as well as hearing in her right ear. The doctors were shocked she recovered so quickly. She left the hospital after those eight days and went home for a few weeks.

She returned to Thomas More the next year and participated in the best season in school history. The Saints were undefeated in the regular season with a perfect 28-0 record. They won their first NCAA tournament game before suffering their first loss all season in the second round.

"We all knew we should have won that game, it was tough to lose it," Mauch described that team's last game. She enjoyed her time on that team, but after her head injury she had different priorities than she had when she first arrived on campus.

"My accident was the start of four to five months of God changing me. I didn't want to do the same things I used to, my passions were changed." During those months of recovering from her injury Mauch had recommitted her life to Christ.

### Caitlyn Mauch

"This wasn't just about basketball anymore, it was about my life. I wasn't around people that cared about the same things I cared about." All of these things were coming together to move her away from Thomas More and towards Cedarville.

"I really didn't know much about Cedarville other than it was a Christian school." However, over the months of recovery God kept dropping hints.

"I knew that I wanted to switch my major to social work, I knew what I wanted to do with my life. Over and over God kept saying Cedarville in different ways. I wanted to be closer to home, to my family and my fiancé Josiah; I wanted a school that had good basketball, and I wanted a school that had a social work major."

Caitlyn remembers telling God, "Here's where I'll get you, if Cedarville has social work, then I will go." It just so happened that Cedarville did have social work and Mauch knew where she needed to be.



Now more than halfway through the Lady Jackets' season, Mauch wouldn't change a thing. "Everything is better than my life before, the girls on the team are different than my old teammates. Playing for God is incredibly different than playing for yourself."

Mauch describes the Lady Jackets as having a constant presence of God amongst the team. "We pray before practice, after games with the opposing teams, we share our faith with them."

The Lady Jackets are 14-5 and riding a four-game winning streak. "We've grown so much from the beginning of the season. Our confidence, understanding of how to play with each other is better than it was when we started the year."

But basketball isn't the only thing changing in Mauch's life. "God reveals Himself through prayer constantly, I recognize Him in a different way than I did a year ago."

Mauch has much to be grateful for after her accident. "I should have been dead, but God didn't allow it. I'm here to bring people to Him."

The daughter of a computer systems analyst and a NICU nurse, Mauch is planning a June 13th wedding to fiancé, Josiah.



Mauch posts up against Taylor

Mauch shoots a layup against Point Park



.....

5 S

- 0

. .

ŧ